2019 COUNTY DATA SHEET (MUST ACCOMPANY 2019 BUDGET)

COUNTY OF: HUDSON

Y-0018 Cert No.
RMA-547 Lic No.

Official Mailing Address of County

COUNTY OF HUDSON, ADMINISTRATION ANNEX

567 PAVONIA AVENUE

JERSEY CITY, NEW JERSEY 07306

Fax # (201) 369-3411

Name ALBERT J. CIFELLI	Term Expires 12/31/2020
KENNETH KOPACZ	12/31/2020
WILLIAM O'DEA	12/31/2020
TILO RIVAS	12/31/2020
CARIDAD RODRIGUEZ	12/31/2020
ANTHONY L. ROMANO JR	12/31/2020
JOEL TORRES	12/31/2020
ANTHONY P. VAINIERI JR.	12/31/2020
JERRY WALKER	12/31/2020

Please attach this to your 2019 Budget and Mail to:

Director, Division of Local Government Services Department of Community Affairs CN 803 Trenton, NJ 08625

Division Use Only	
Municode:	
Public Hearing Date:	

Sheet A

2019 COUNTY BUDGET

	DUNTY BUDGET
It is hereby certified that the Budget and Capital Budget annexed hereto and hereby made a part hereof is a true copy of the Budget and Capital Budget approved by resolution of the Board of Chosen on the <u>21st</u> day of <u>May</u> 2019 and that public advertisement will be made in accordance with the provisions of N.J.S. 40A:4-6 and N.J.A.C. 5:30-4.4 Certified by me, this <u>21st</u> day of <u>May</u> , 201	Address Jersey City, New Jersey 07306 Address
It is hereby certified that the approved Budget annexed hereto and hereby made a part is an exact copy of the original on file with the Clerk of the Governing Body, that all additions are correct, all statements contained herein are in proof, and the total of antici- pated revenues equals the total of appropriations. Certified by me, this <u>21st</u> day of <u>May</u> , 201 <u>Mark Budney</u> Bogistered Municipal Account <u>Address</u> <u>Bayonne, N.J. 07002</u> (201) 437-9000 Address Phone Number	Cherry B. Juller hief Financial Officer
DO N	OT USE THESE SPACES
CERTIFICATION OF ADOPTED BUDGET (Do	not advertise this certification form) CERTIFICATION OF APPROVED BUDGET
It is hereby certified that the amount to be raised by taxation for County purposes has been compared with the approved Budget previously certified by me and any changes required as a condition to such approval have been made. The adopted budget is certified with respect to the foregoing only.	It is hereby certified that the Approved Budget Made part hereof complies with the requirements of law, and approval is given pursuant to N.J.S. 40A:4-79.
STATE OF NEW JERSEY Department of Community Affairs Director of the Division of Local Government Services Dated: 2019 By:	STATE OF NEW JERSEY Department of Community Affairs Director of the Division of Local Government Services Dated: 2019 By:

COMMENTS OR CHANGES REQUIRED AS A CONDITION OF CERTIFICATION OF DIRECTOR OF LOCAL GOVERNMENT SERVICES

The changes or comments which follow must be considered in connection with further action on this budget.

County of HUDSON

COUNTY BUDGET NOTICE

Annual Budget of the County of <u>Hudson</u> for the Fiscal Year 2019 Be It Resolved, that the following statements of revenues and appropriations shall constitute the County Budget for the Year 2019; Be It Further Resolved, that said Budget be published in the <u>Jersey Journal</u> in the issue of <u>May 25th, 2019</u> The Board of Chosen Freeholders of the County of <u>Hudson</u> does hereby approve the following as the Budget for the year 2019: RECORDED VOTE (insert last name) Morie to berefore the Budget and Tax Preclution was approved by the Broard of Chosen Errebolders of the County of Hudson <u>Nays</u> None <u>Absent</u> Hudson <u>Hudson</u> <u>Hudso</u>

Notice is hereby given that the Budget and Tax Resolution was approved by the Board of Chosen Freeholders of the County of <u>Hudson</u> on May 21st, 2019.

A Hearing on the Budget and Tax Resolution will be held at <u>Admin. Annex, 567 Pavonia Ave., Jersey City, N.J.</u> on June 11th, 2019 at 6 o'clock (p.m.) at which time and place objections to said Budget and Tax Resolution for the year 2019 may be presented by taxpayers or other interested persons.

EXPLANATORY STATEMENT						
SUMMARY OF APPROVED BUDGET	FCOA		YEAR 2019		YEAR 2018	
Total Appropriations (Item 9, Sheet 32)		\$	608,623,399.72	\$	628,900,906.54	
Less: Anticipated Revenues (Item 5, Sheet 9)			234,442,523.61		267,220,030.43	
Amount to be Raised by Taxation - County Purpose (Item 6, Sheet 9)	07-190	\$	374,180,876.11	\$	361,680,876.11	

EXPLANATORY STATEMENT - (Continued) SUMMARY OF 2018 APPROPRIATIONS EXPENDED AND CANCELED

	General		Affordable
	Appropriations		Housing
Budget Appropriations	\$ 609,726,873.47	\$	250.00
Budget Appropriations Added by N.J.S.			
40A: 4-87	 19,174,033.07		
Emergency Appropriations			
Total Appropriations	\$ 628,900,906.54	\$	250.00
Expenditures:			
Paid or Charged	\$ 585,506,995.81		
Reserved	18,909,710.68		250.00
Unexpended Balances Canceled	24,484,200.05		
Total Expenditures and Unexpended			
Balances Canceled	\$ 628,900,906.54	\$	250.00
Overexpenditures*			

*See Budget Appropriation items so marked to the right of column titled "Expended 2018 - Reserved."

Explanations of Appropriations for "Other Expenses"

The amounts appropriated under the title of "Other Expenses" are for operating costs other than "Salaries & Wages".

Some of the items included in "Other Expenses" costs are: Materials, supplies and non-bondable equipment;

Repairs and maintenance of buildings, equipment, roads, etc.;

Contractual Services; Cost of maintaining indigent patients in hospitals;

Old age, permanent disability, child welfare, assistance for dependent children and similar assistance;

Printing and advertising, utility services, insurance and many other items essential to the services rendered by county government.

	EX	PLANATORY ST	ATEMENT	- (Continued)		
		BUDGE	T MESSAGE			
THE AMOUNT TO BE RAISED BY TAXATION FOR	COUNTY PURPOS	SES FOR THE YEAR	2019 IS \$374	,180,876.11. THIS IS AN I	NCREASE OF \$12,	500,000.00
OR 3.46% IN THE TAX LEVY.						
A SIGNIFICANT PORTION OF THE 2019 BUDGET	CONSISTS OF MA	NDATED ITEMS OVE	ER WHICH T	HE COUNTY OF HUDSON	I EXERCISES NO C	ONTROL.
ALL OPERATING APPROPRIATIONS HAVE BEEN						
IN THIS BUDGET. THEY ARE DEEMED TO BE TH						
AND EQUIPMENT FOR THE PRUDENT AND EFFI						
CHOSEN FREEHOLDERS, THROUGH THE DIREC	TOR OF FINANCE	AND ADMINISTRAT	ION, WILL PI	ROVIDE DETAILS OF ANY		
						INCREASE
APPROPRIATIONS:	<u>20</u>	19 BUDGET	<u>20</u>	<u>18 BUDGET</u>		<u>DECREASE)</u>
Legislative, Executive &	•		•		^	450.054
Finance	\$	18,656,212	\$	18,204,158	\$	452,054
Insurance		60,450,000		79,950,000		(19,500,000)
Constitutional Offices		29,475,269		28,129,223		1,346,046
Judiciary		1,505,581		1,480,024		25,557
Regulation		40,281,634		37,227,368		3,054,266
Parks and Community Servic	es	13,860,644		12,451,740		1,408,904
Roads & Public Property Health & Human Services		39,605,658 48,555,945		38,395,824 53,847,584		1,209,834
Family Services		48,555,945 67,187,953		53,847,584 64,116,762		(5,291,639) 3,071,191
Corrections		71,238,383		69,378,799		1,859,584
Education		47,225,511		43,870,197		3,355,314
Debt Service		64,631,234		61,245,554		3,385,680
Statutory Expenditures		47,949,692		45,823,159		2,126,534
Judgements		100		100		
Capital Improvements		38,851,901		35,780,208		3,071,694
Other		1,322,434		7,059,791		(5,737,357)
Sub-Total	\$	590,798,152	\$	596,960,490	\$	(6,162,339)
Quanta		47.005.040		40,700,000		5 050 005
Grants Total	\$	<u>17,825,248</u> 608,623,400	\$	<u>12,766,383</u> 609,726,873	\$	<u>5,058,865</u> (1,103,474)

NOTE:

MANDATORY MINIMUM BUDGET MESSAGE <u>MUST</u> INCLUDE A SUMMARY OF:

1. HOW THE "CAP" WAS CALCULATED. (Explain in words what the "CAPS" mean and show the figures)

2. A SUMMARY BY FUNCTION OF THE APPROPRIATIONS THAT ARE SPREAD AMONG MORE THAN ONE OFFICIAL LINE ITEM

(e.g. If Sheriff's Office S&W appears in the regular section and also under the State and Federal Programs section, combine the figures for purposes of citizen understanding.)

Explanatory Statement - (continued) Budget Message

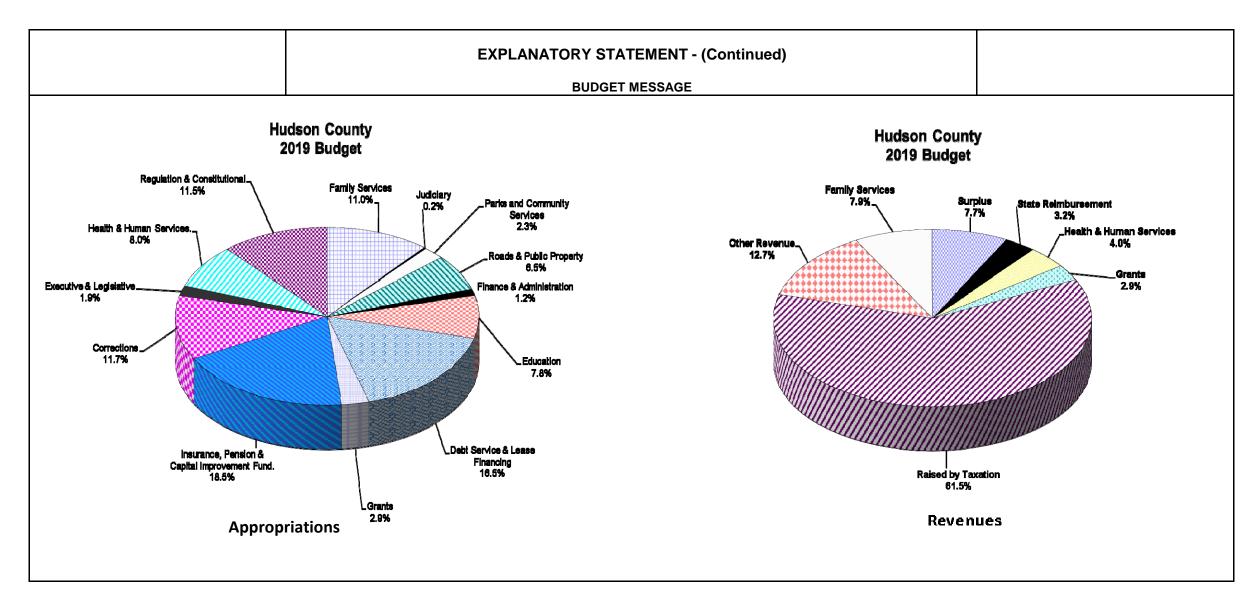
Analysis of Compensated Absence Liability

Legal basis for benefit

	•			(check a	pplicable items)
Organization/Individuals Eligible for Benefit	Gross Days of Accumulated Absence	Value of Compensated Absences	Approved Labor Agreement	Local Ordinance	Individual Employment Agreement
A. LEGISLATIVE	786	\$ 177,622.46		Х	
B. ADMINISTRATIVE & EXECUTIVE	4,088	1,566,567.54	Х	Х	
C. DEPT. OF FINANCE & ADMINISTRATION	2,531	683,199.31	Х	Х	
D. CONSTITUTIONAL OFFICES	16,426	5,259,948.87	Х	Х	
E. THE JUDICIARY - SURROGATE	732	214,451.00	Х	Х	
F. REGULATION	14,717	4,054,887.47	Х	Х	
G. DEPT. OF PARKS AND COMMUNITY SERVICES	3,303	738,949.26	Х	Х	
H. DEPT. OF ROADS & PUBLIC PROPERTY	12,068	2,781,650.16	Х	Х	
I. DEPT. OF HEALTH & HUMAN SERVICES	6,734	1,779,764.27	Х	Х	
J. DEPT. OF FAMILY SERVICES	26,326	5,774,737.48	Х	Х	
K. DEPT. OF CORRECTIONS	21,360	4,296,722.64	Х	Х	
L. DEPT. OF EDUCATION	101	19,908.07	Х		
Totals	109,172 Days	\$ 27,348,408.53			
Total Funds Reserved as of end of	2018:	\$ -			
Total Funds Appropriated in 201	18:	\$ NONE			

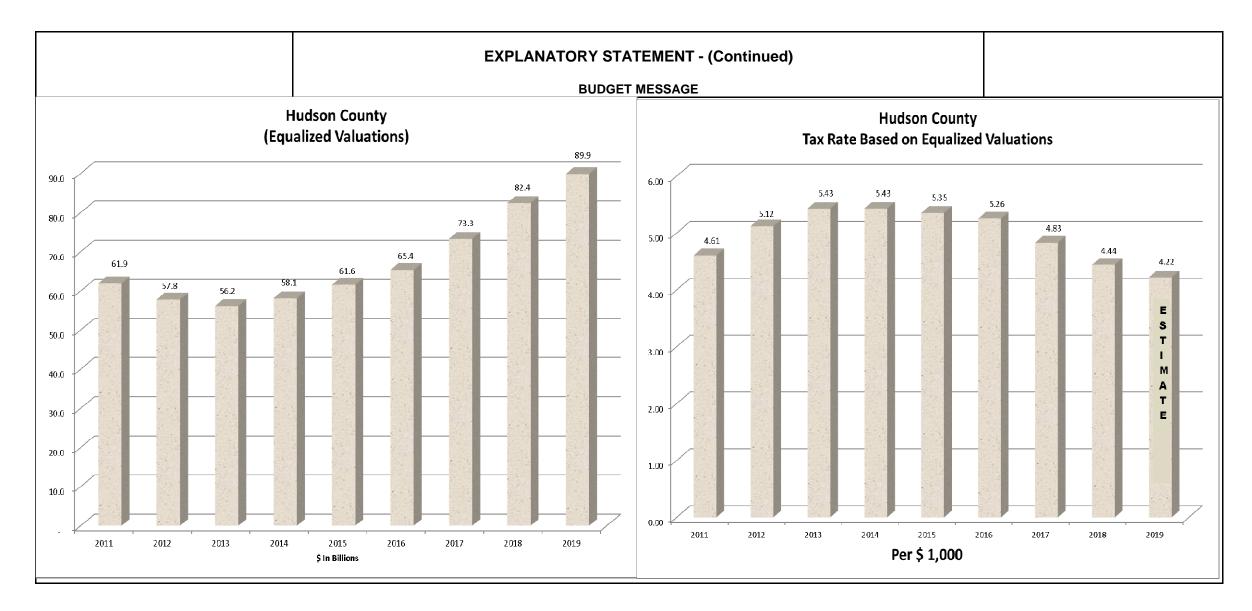
\square	Non-e-	appropriations Future Vietons	Increases Appropriation	Line Item. Put "X" in cell to the left that corresponds to the type of imbalance.	Amount	Comment/Explanation
Χ				Surplus	\$ 47,000,000.00	One time use of additional funding for bond anticipation notes.
	Χ			Bond Anticipation Notes	\$ 20,000,000.00	Increase in this account to reduce BAN principal balance.

EXPLANATORY STATEMENT BUDGET MESSAGE - STRUCTURAL BUDGET IMBALANCES



NOTE:

MANDATORY MINIMUM BUDGET MESSAGE <u>MUST</u> INCLUDE A SUMMARY OF:
1. HOW THE "CAP" WAS CALCULATED. (Explain in words what the "CAPS" mean and show the figures)
2. A SUMMARY BY FUNCTION OF THE APPROPRIATIONS THAT ARE SPREAD AMONG MORE THAN ONE OFFICIAL LINE ITEM (e.g. If Sheriff's Office S&W appears in the regular section and also under the State and Federal Programs section, combine the figures for purposes of citizen understanding.)



NOTE:

MANDATORY MINIMUM BUDGET MESSAGE <u>MUST</u> INCLUDE A SUMMARY OF:
1. HOW THE "CAP" WAS CALCULATED. (Explain in words what the "CAPS" mean and show the figures)
2. A SUMMARY BY FUNCTION OF THE APPROPRIATIONS THAT ARE SPREAD AMONG MORE THAN ONE OFFICIAL LINE ITEM (e.g. If Sheriff's Office S&W appears in the regular section and also under the State and Federal Programs section, combine the figures for purposes of citizen understanding.)

	EXPLANATORY S	TATEMENT - (Continued)	
	BUDG	GET MESSAGE	
"1977" 2.5% CAP CALCULATION			
County Purpose Tax CAP Base Adjustment Revised County Purpose Tax EXCEPTIONS: (Less:) Debt Service and Capital Leases Deferred Charges to Future Taxation - Unfunded Capital Improvement Fund Matching Funds for State & Federal Grants County Welfare Board Vocational School County College Health Insurance Title IV-D Probation Kearny Municipal Utilities	\$ 361,680,876.11 \$ 361,680,876.11 \$ 63,153,096.97 6,500,000.00 5,000,000.00 230,909.00 14,103,550.00 29,310,000.00 8,143,311.00 - 34.00 1,076,272.00	Less Debt Service & Capital Lease Revenues Offset by Approps. 33 Net Debt Service and Capital Lease Obligations 33 Deferred Charges to Future Taxation - Unfunded 33 Capital Improvement Fund 33 Matching Funds for State & Federal Grants 65 County Welfare Board \$ 65 Net County Welfare Revenues Offset by Appropriation 50 Net County Welfare Board 50 Vocational School 51 County College \$ 15	\$ 240,017,795.72 7,967,729.88 (483,135.53 (673,044.52) 666,810,091.01 500,000.00 3,000,000.00 225,457.00 (202,464.00) (403,504.00) 14,798,960.00 31,060,000.00 (31,060,000.00) 9,767,122.20 34.00 1,175,681.40
Total Exceptions	<u>\$ 127,517,172.97</u>	Total Modifications Sub-Total CY 2017 CAP Bank Utilized CY 2018 CAP Bank Utilized COLA Increase Utilized	\$ 135,305,075.49 \$ 375,322,871.21 - - - -
Amount on which 2.50% CAP is applied 2.50% CAP Amount	\$ 234,163,703.14 5,854,092.58	"1977 Cap" Maximum County Purpose Tax After All Exceptions Amount to be Raised by Taxation - County Purpose Tax	\$ 375,322,871.21 \$ 374,180,876.11
Allowable County Tax Before Additional Exceptions per (N.J.S.40A:4-45.4)	\$ 240,017,795.72	Amount Under/(Over) the CAP Limit	\$ 1,141,995.10

NOTE:

MANDATORY MINIMUM BUDGET MESSAGE <u>MUST</u> INCLUDE A SUMMARY OF:

1. HOW THE "CAP" WAS CALCULATED. (Explain in words what the "CAPS" mean and show the figures)

2. A SUMMARY BY FUNCTION OF THE APPROPRIATIONS THAT ARE SPREAD AMONG MORE THAN ONE OFFICIAL LINE ITEM

(e.g. If Sheriff's Office S&W appears in the regular section and also under the State and Federal Programs section, combine the figures for purposes of citizen understanding.)

	EXPLANATORY STA	TEMENT - (Continued)	
	BUDGET	MESSAGE	
		P CALCULATION	
Levy Cap Calculation			
Prior Year Amount to be Raised by Taxation-County Purpose Ta	1X	\$ 361,680,876	
Cap Base Adjustment (+/-)		-	
Less: Prior Year Deferred Charges: Emergency Authorization	ons	-	
Less: Prior Year Deferred Charges to Future Taxation Unfun	ded	6,500,000	
Less: Changes in Service Provider: Transfer of Service/Fun	ction	-	
Net Prior Year Tax Levy for County Purpose Tax for Cap Calcula	ation	\$ 355,180,876	
Plus 2% CAP Increase		7,103,618	
Adjusted Tax Levy		\$ 362,284,494	
Plus: Assumption of Service/Function		-	
Adjusted Tax Levy Prior to Exclusions		\$ 362,284,494	
Exclusions:			
Allowable Shared Service Agreements Increase	\$-		
Allowable Health Care Costs Increase	-		
Allowable Pension Increase	1,621,012		
Allowable Capital Improvements Increase	-		
Allowable Debt Service and Capital Lease Increase Current Year Deferred Charges: Emergencies	23,502,765		
Deferred Charges to Future Taxation - Unfunded	- 500,000		
Add Total Exclusions		25,623,778	
Less: Cancelled or Unexpended Exclusions		21,169,000	
Adjusted Tax Levy After Exclusions		\$ 366,739,271	
Additions:		¢ 000,100,211	
New Ratables - Increase in Apportionment Valuation of			
New Construction and Additions	\$ 1,793,363,708		
Prior Year's County Purpose Tax Rate (per \$100)	0.444289680		
New Ratable Adjustment to Levy		7,967,730	
Amounts approved by Referendum		-	
Maximum Allowable Amount to be Raised by Taxation - Cou	inty Purpose Tax	\$ 374,707,001	
Plus: 2016 Cap Bank Utilized in 2019		-	
Plus: 2017 Cap Bank Utilized in 2019		-	
Plus: 2018 Cap Bank Utilized in 2019		-	
Maximum Allowable Amount to be Raised by Taxation - CPT	After All Exclusions	\$ 374,707,001	
Amount to be Raised by Taxation - County Purpose Tax		\$ 374,180,876 \$ 520,420	
Amount Under/(Over) the CAP Limit		\$ 526,126	

NOTE:

MANDATORY MINIMUM BUDGET MESSAGE <u>MUST</u> INCLUDE A SUMMARY OF:

1. HOW THE "CAP" WAS CALCULATED. (Explain in words what the "CAPS" mean and show the figures)

2. A SUMMARY BY FUNCTION OF THE APPROPRIATIONS THAT ARE SPREAD AMONG MORE THAN ONE OFFICIAL LINE ITEM

(e.g. If Sheriff's Office S&W appears in the regular section and also under the State and Federal Programs section, combine the figures for purposes of citizen understanding.)

	EXPLANATORY STATEMENT - (Continued) BUDGET MESSAGE	
	EMPLOYEE MEDICAL INSURANCE	
	2019 ProjectedGross Benefit Cost\$ 61,400,000 10,400,000Less: Employee Contributions10,400,000 51,000,000Net Benefit Cost\$ 51,000,000	
	NJ DEPARTMENT OF CHILDREN AND FAMILIES New Jersey Department of Children and Families Calendar Year (CY) 2019 estimate of the county's amount to be included in the 2019 County Budget Message related to the various categories covered by by Public Law 1990, Chapter 73, amended by Public Law 1991, Chapter 63.	
	Hudson County: Amount for Budget Message \$ 5,028,625 Division/Category Division of Child Protection and Permanency	
NOTE		

NOTE:

MANDATORY MINIMUM BUDGET MESSAGE <u>MUST</u> INCLUDE A SUMMARY OF: 1. HOW THE "CAP" WAS CALCULATED. (Explain in words what the "CAPS" mean and show the figures) 2. A SUMMARY BY FUNCTION OF THE APPROPRIATIONS THAT ARE SPREAD AMONG MORE THAN ONE OFFICIAL LINE ITEM (e.g. If Sheriff's Office S&W appears in the regular section and also under the State and Federal Programs section, combine the figures for purposes of citizen understanding.)

Realized in **GENERAL REVENUES** FCOA Anticipated Cash in 2018 2019 2018 1. Surplus Anticipated \$ 08-101-01 47,000,000.00 \$ 69,000,000.00 \$ 67,058,802.94 2. Surplus Anticipated with Prior Written Consent of Director of Local Government Services 08-102-01 **Total Surplus Anticipated** \$ 47,000,000.00 \$ 69,000,000.00 \$ 67,058,802.94 3. Miscellaneous Revenues - Section A: Local Revenues XXXXXXX County Clerk 08-105-01 165,600.00 115,200.00 169,642.36 9,200,000.00 10,196,934.13 08-105-05 9,360,000.00 Register of Deeds Surrogate 08-105-10 214,120.00 212,000.00 216,094.35 Sheriff 4,270,000.00 5,659,152.66 08-105-15 3,965,000.00 Intoxicated Driver Resource Center Fees 200,000.00 08-105-20 215,000.00 203,090.00 Parks & Recreation 08-105-21 11,204.01 7,368.74 13,644.50 Title IV -D, Social Security Act - Child Support Program 08-105-22 540,000.00 750,000.00 549,726.27 Leasing of County Correctional Facility 08-105-24 Maintenance of State Prisoners in County Institutions 08-105-25 80,000.00 70,000.00 91,944.46 Maintenance of Other County Inmates in County Institutions 08-105-26 Maintenance of Other County Juveniles 08-105-27 Maintenance of Federal & ICE Inmates in County Institutions 08-105-32 20,476,500.00 19,282,038.00 24,924,873.14 Reserve to Pay Bonds 08-105-35 92,202.00 Youth House Lunch Reimbursement 08-105-36

CURRENT FUND - ANTICIPATED REVENUES

-

				Realized in
GENERAL REVENUES	FCOA	Antici	pated	Cash in 2018
		2019	2018	
3. Miscellaneous Revenues - Section A: Local Revenues (continued)				
	xxxxxxxx.xx	xxxxxxxx.xx	xxxxxxxx.xx	xxxxxxxx.xx
Telephone Commissions	08-105-37	10,000.00		11,511.37
Federal & State Contracts - Indirect Cost Allocation	08-105-57	4,000,000.00	4,000,000.00	4,000,000.00
Fines	08-110			
Interest on Investments and Deposits	08-113-01	1,525,000.00	500,000.00	2,918,380.93
Mental Hospital	09-204-01	24,591,206.00	25,397,108.00	25,468,793.21
N.J. School Building Aid	09-205-01	4,684,551.00	2,973,350.00	2,973,350.00
Total Section A: Local Revenues	08-001	\$ 69,823,181.01	\$ 67,084,266.74	\$ 77,397,137.38

				Realized in
GENERAL REVENUES	FCOA	Antic	pated	Cash in 2018
		2019	2018	
3. Miscellaneous Revenues - Section B: State Aid				
Franchise Tax on Life Insurance Companies (N.J.S.A. 54:18A)	09-220			
State Aid - County College Bonds (N.J.S.A. 18A:64A-22.6)	09-206-01	\$ 3,545,251.25	\$ 3,878,450.83	\$ 3,657,030.00
Permanent Disability - Patients in County Institutions (N.J.S.A. 44:7-38 et seq.)	09-222			
Total Section B: State Aid	09-001	\$ 3,545,251.25	\$ 3,878,450.83	\$ 3,657,030.00

				Realized in
GENERAL REVENUES	FCOA	Antici	pated	Cash in 2018
		2019	2018	
3. Miscellaneous Revenues - Section C:				
State Assumption of Costs of County Social and Welfare Services and Psychiatric Facilities	хххххх	ххххххх	ххххххх	xxxxxx
Social and Welfare Services (P.L.1990, C.66):	хххххх	ххххххх	ххххххх	xxxxxx
Division of Youth and Family Services	09-207-01			
Supplemental Social Security Income	09-208-01	\$ 2,031,949.00	\$ 1,610,621.00	\$ 1,768,458.00
Aid to Families with Dependent Children	09-230			
Psychiatric Facilities (P.L.1990, C.73)	xxxxxx	ххххх	ххххх	хххххх
Maintenance of Patients in State Institutions for Mental Diseases	09-209-01	8,979,612.00	9,295,022.00	9,295,021.00
Maintenance of Patients in State Institutions for Mentally Retarded	09-210-01	8,525,004.00	15,486,396.00	15,486,396.00
Board of County Patients in State and Other Institutions	09-211-01			
Division of Developmental Disabilities, Assessment Program	09-212-01	1,000.00	30,000.00	77,467.31
State Patients in County Psychiatric Hospitals	09-235			
Total Section C: State Assumption of Costs of County Social and Welfare Services				
and Psychiatric Facilities	09-002	\$ 19,537,565.00	\$ 26,422,039.00	\$ 26,627,342.31

Realized in **GENERAL REVENUES** FCOA Anticipated Cash in 2018 2019 2018 3. Miscellaneous Revenues - Section D: Special Items of General Revenue Anticipated with Prior Written Consent of Director of Local Government Services: Public and Private Revenues Offset with Appropriations: XXXXXX XXXXXXX.XX XXXXXXX.XX XXXXXXXX.XX \$ **Clean Communities Grant** 10-700-01 17,728.90 \$ 17,728.90 20,900.00 Recreational Opportunities for Individuals with Disabilities 10-702-01 20,900.00 \$ 106,343.00 10-710-01 111,660.00 106,343.00 Council On The Arts, Local Arts Program NJ Destination Marketing Organization 10-711-01 116,000.00 116,000.00 10-713-01 HC Justice Brennan Humanities 10-714-01 **County Historical Partnership Program** 38,000.00 38,000.00 38,000.00 NJ Destination Marketing Organization SFY 10-715-01 Area Plan Grant 10-720-01 4,492,833.00 6,370,886.00 6,370,886.00 Homeless & Family Shelter Strategy Contract 10-721-01 2,060,042.00 2,060,042.00 1,971,159.00 1,013,476.00 County Comprehensive Alcoholism & Drug Abuse 10-722-01 987,013.00 1,013,476.00 Human Services Advisory Council 10-723-01 69,950.00 69,950.00 69,950.00 Work First New Jersey DFD 10-725-01 160,000.00 160,000.00 160,000.00 **TB Health Services Grant** 10-726-01 302,780.00 302,780.00 10-727-01 **TB Health Services Grant** 225,541.00 225,541.00 225,541.00 10-728-01 Supportive Assistance for Individuals and Families Program 756,583.00 756,583.00 10-731-01 32,500.00 32,500.00 State Health Insurance Program 10-735-01 40,000.00 Medicare & Imprv for Patients and Prov **TB Health State Supplemental** 10-736-01 10-737-01 44,551.00 Youth Incentive Program Award 44,551.00 44,551.00

CURRENT FUND - ANTICIPATED REVENUES - (Continued)

GENERAL REVENUES	FCOA	Antici	pated	Realized in
	100/1	2019	2018	Cash in 2018
3. Miscellaneous Revenues - Section D:				
Special Items of General Revenue Anticipated with Prior Written Consent of Director				
Government Services: Public and Private Revenues Offset with Appropriations: (continued)	xxxxxx	xxxxxxxx.xx	xxxxxxxx.xx	xxxxxxx.xx
CWA Case Banking Equipment	10-739-01	140,280.00	1,067,130.00	1,067,130.00
Work First New Jersey DOL	10-740-01		6,203,314.00	6,203,314.00
Work First New Jersey DOL Supplemental	10-741-01		250,000.00	250,000.00
Workforce Investment Act	10-742-01		2,336,616.00	2,336,616.00
Social Services for the Homeless	10-748-01			
Community Programs for Clients of Family Court	10-760-01	307,803.00	307,803.00	307,803.00
Juvenile Justice Commission - State/Community Partnership Grant	10-761-01	842,354.00	842,354.00	842,354.00
Prosecutor Insurance Fraud Reimbursement Program	10-764-01	250,000.00	250,000.00	250,000.00
Megan's Law Grant	10-765-01			
Multi-Jurisdictional Gang,Gun & Narcotics Task Force	10-768-01			
Juvenile Accountability Incentive Block Grant	10-769-01			
Body Armor Replacement Program	10-770-01	63,470.11		
Crime Victims Assistance	10-772-01	527,900.00		
H.C. SART/SANE Program	10-773-01	99,716.00	66,758.00	66,758.00
State Homeland Security Grant	10-774-01		545,503.74	545,503.74
HC Safe Communities Grant	10-775-01	63,300.00	62,400.00	62,400.00
Juvenile Detention Alternatives Initiative	10-776-01	120,000.00	124,000.00	124,000.00
Urban Areas Security Initiative Grant	10-778-01		325,000.00	325,000.00
Urban Areas Security Initiative Grant	10-779-01			

	F 001			Realized in
GENERAL REVENUES	FCOA	Antici		Cash in 2018
. Miscellaneous Revenues - Section D:		2019	2018	
Special Items of General Revenue Anticipated with Prior Written Consent of Director of Local				
Government Services: Public and Private Revenues Offset with Appropriations: (continued)				
	XXXXXX	XXXXXXXXXXXX	XXXXXXXXXXXX	XXXXXXXXX.XX
Victim and Witness Advocacy Fund	10-784-01			
Subregional Transportation Planning Grant	10-790-01			
Subregional Transportation Planning Grant	10-795-01		113,296.00	113,296.00
Unified Planning Work Program	10-796-01			
Pedestrian Safety Grant	10-797-01		50,000.00	50,000.00
Alliance to Prevent Alcoholism & Drug Abuse	10-800-01		608,898.00	608,898.0
NJ Transit Corp. Senior Citizen & Disabled Resident Transportation Assistance Act	10-801-01	1,344,473.57	1,068,989.43	1,068,989.4
Wastewater Management Plan	10-809-01		60,000.00	60,000.0
Municipal Alliance to Prevent Alcoholism and Drug Abuse	10-810-01			
Green Communities Grant	10-811-01			
Office on Aging Supplemental	10-812-01			
NJ Council for the Humanities	10-813-01			
NJ BPU TC DER Microgrid Study	10-814-01			
NJ Electric Vehicle Workplace Charge	10-815-01			
Med. Assist. Treatment Substance Abuse	10-816-01		200,000.00	200,000.0
NJ CDD - PAL	10-818-01		10,000.00	10,000.0
Child Advocacy Center Development	10-819-01	551,975.00		
Emergency Management Agency Assistance	10-827-01	55,000.00	55,000.00	55,000.0
Hazard Mitigation Grant Program	10-828-01		187,500.00	187,500.0

	FCOA			Realized in
GENERAL REVENUES		Antici	Cash in 2018	
		2019	2018	
. Miscellaneous Revenues - Section D:				
Special Items of General Revenue Anticipated with Prior Written Consent of Director of Local				
Government Services: Public and Private Revenues Offset with Appropriations: (continued)	хххххх	xxxxxxxx.xx	xxxxxxxx.xx	xxxxxxx.xx
Access and Functional Needs Program	10-829-01			
Detention Facility Incentive Grant	10-830-01			
Driver Sober or Get Pulled Over	10-831-01		5,500.00	5,500.00
Drunk Driving Enforcement Fund	10-833-01	4,360.51		
Click It or Ticket	10-834-01		5,500.00	5,500.00
Distracted Driving Crackdown Grant	10-835-01	40,000.00	40,000.00	40,000.0
Edward Byrne Memorial Justice Assistance Grant	10-850-01			
Second Chance Prisoner Reentry	10-852-01			
COPS Grant	10-858-01			
Stop School Violence Prevention	10-859-01		500,000.00	500,000.0
HIV Emergency Relief Formula Grant	10-860-01	2,944,855.00	2,989,574.00	2,989,574.0
HIV Emergency Relief Supplemental Grant	10-861-01	1,644,459.00	1,608,939.00	1,608,939.0
Minority AIDS Initiative Program	10-862-01	458,138.00	460,651.00	460,651.0
LEAP Linking to Employment Activities for Pre-release	10-883-01			
HUD-Lead Haz. Reduction Dmnstrtn. LHRD	10-884-01			
HCST Summer Youth Programs	10-901-01	1,000.00	27,000.00	27,000.0
Frequent User System Engagement	10-909-01			
Kessler Foundation Project SEARCH	10-910-01			
OBOCS - F. Guarini Donation	10-911-01			

Realized in FCOA Anticipated Cash in 2018 **GENERAL REVENUES** 2019 2018 3. Miscellaneous Revenues - Section D: Special Items of General Revenue Anticipated with Prior Written Consent of Director of Local Government Services: Public and Private Revenues Offset with Appropriations: (continued) XXXXXX XXXXXXXXX.XX XXXXXXXXX.XX XXXXXXX.XX Culture & Heritage - F. Guarini Donation 10-912-01 IBF-JJ Braddock Unveiling Program 10-913-01 2,500.00 2,500.00 Total Section D: Special Items of General Revenue Anticipated with Prior Written Consent of Director of Local Government Services: Public and Private Revenues Offset with Appropriations 10-001 \$ 17,599,791.19 \$ 31,709,507.07 \$ 31,709,507.07

CURRENT FUND - ANTICIPATED REVENUES - (Continued)

				Realized in
GENERAL REVENUES	FCOA	Antici	pated	Cash in 2018
		2019	2018	
3. Miscellaneous Revenues - Section E:				
Special Items of General Revenue Anticipated with Prior Written Consent of Director				
of Local Government Services -Other Special Items:	хххххх	xxxxxxxx.xx	xxxxxxxx.xx	xxxxxxxx.xx
Constitutional Officers - Increased Fees (P.L.2001, C.370):				
County Clerk, P.L.2001, C.370	08-105-02	64,400.00	44,800.00	65,972.03
Register of Deeds & Mortgages, P.L.2001, C.370	08-105-06	2,340,000.00	2,300,000.00	2,549,233.53
Surrogate, P.L.2001, C.370	08-105-11	189,880.00	188,000.00	191,630.84
Sheriff, P.L.2001, C.370	08-105-16	2,535,000.00	2,730,000.00	3,618,146.78
Maintenance of Federal & ICE Inmates in County Institutions	08-105-32	3,613,500.00	3,402,712.00	4,398,507.03
Open Space Tax Debt Service	08-105-38	421,358.76	406,908.76	417,608.76
Division of Social Services (Welfare)	08-105-39	48,371,555.00	47,423,702.00	45,588,594.53
Added and Omitted Taxes	08-105-40	5,209,157.89	3,647,890.63	3,647,890.63
State of N.J Lease of Court Space	08-105-45	225,000.00	225,000.00	226,152.00
N.J. Superior Court - Service Agreements	08-105-46	225,000.00	235,000.00	229,650.87
Meadowview Campus - Treatment Leases	08-105-47	720,000.00	750,000.00	760,281.45
PILOT Payments, N.J.S.A. 40A:20-1 et seq County Share	08-105-48	4,000,000.00	3,250,000.00	4,532,443.72
ARRA Recovery Zone Bonds Subsidy	08-105-49	488,577.60	521,753.40	501,447.22
Reserve to Pay Debt Service	08-105-50	4,533,305.91		

GENERAL REVENUES	FCOA	Antici	Realized in Cash in 2018	
		2019	2018	
3. Miscellaneous Revenues - Section E:				
Special Items of General Revenue Anticipated with Prior Written Consent of Director				
of Local Government Services -Other Special Items: (continued)	хххххх	ххххххх	ххххххх	хххххх
Dedicated Revenue - Motor Vehicle Fines Reimbursement of Previous Years Expenditures				
Pursuant to N.J. Statue R.S. 39:5.41 as Amended February 17, 1976	08-110-01	4,000,000.00	4,000,000.00	4,000,000.00
County Prosecutor Funding Initiative Pilot Program	09-213-01			
Total Section E: Special Items of General Revenue Anticipated with Prior Written				
Consent of Director of Local Government Services - Other Special Items	08-004	\$ 76,936,735.16	\$ 69,125,766.79	\$ 70,727,559.39

GENERAL REVENUES	FCOA	Antic	Realized in Cash in 2018	
		2019	2018	
3. Summary of Revenues:	XXXXXX	ххххххх	хххххх	xxxxx
1. Surplus Anticipated (Sheet 4, Item #1)	08-101-01	\$ 47,000,000.00	\$ 69,000,000.00	\$ 67,058,802.94
2. Surplus Anticipated With Prior Written Consent of Director of Local Government Services	08-102-01			
3. Miscellaneous Revenues:	xxxxxx	xxxxxxx.xx	xxxxxxx.xx	xxxxxxx.xx
Total Section A: Local Revenues	08-001	69,823,181.01	67,084,266.74	77,397,137.38
Total Section B: State Aid	09-001	3,545,251.25	3,878,450.83	3,657,030.00
Total Section C: State Assumption of Costs of County Social and Welfare Services and Psychiatric Facilities	09-002	19,537,565.00	26,422,039.00	26,627,342.3 ²
Total Section D: Special Items of General Revenue Anticipated with Prior Written Consent of Director of Local Government Services - Public and Private Revenues Offset with Appropriations	10-001	17,599,791.19	31,709,507.07	31,709,507.07
Total Section E: Special Items of General Revenue Anticipated with Prior Written Consent of Director of Local Government Services - Other Special Items	08-004	76,936,735.16	69,125,766.79	70,727,559.3
Total Miscellaneous Revenues	08-100-01	\$ 187,442,523.61	\$ 198,220,030.43	\$ 210,118,576.1
4. Receipts from Delinquent Taxes	15-499			
5. Subtotal General Revenue (Items 1,2,3 and 4)	13-199	\$ 234,442,523.61	\$ 267,220,030.43	\$ 277,177,379.09
6. Amount to be Raised by Taxation - County Purpose Tax	07-000-01	374,180,876.11	361,680,876.11	361,680,876.1
7. Total General Revenues	13-299	\$ 608,623,399.72	\$ 628,900,906.54	\$ 638,858,255.20

				Expended 2018			
. GENERAL APPROPRIATIONS (A) Operations	FCOA	for 2019	for 2018	for 2018 By Emergency Appropriation	Total for 2018 As Modified By All Transfers	Paid or Charged	Reserved
A. LEGISLATIVE:							
0001 Board of Chosen Freeholders							
(A) Salaries & Wages	20-110-01	\$ 748,623.00	\$ 739,203.00		\$ 739,203.00	\$ 693,119.04	\$ 46,083.
(B) Other Expenses	20-110-02	300,300.00	300,300.00		300,300.00	268,864.83	31,435.
0002 Clerk of the Board							
(A) Salaries & Wages	20-111-01	362,132.00	343,789.00		353,789.00	347,856.99	5,932
(B) Other Expenses	20-111-02	64,065.00	65,010.00		65,010.00	56,747.65	8,262
TOTAL LEGISLATIVE		\$ 1,475,120.00	\$ 1,448,302.00		\$ 1,458,302.00	\$ 1,366,588.51	\$ 91,713
B. ADMINISTRATIVE AND EXECUTIVE:							
0011 County Administrator							
(A) Salaries & Wages	20-100-01	\$ 869,726.00	\$ 846,302.00		\$ 846,302.00	\$ 842,285.70	\$ 4,016
(B) Other Expenses	20-100-02	1,597,370.00	1,400,000.00		1,400,000.00	1,387,325.49	12,674
0010 County Executive							
(A) Salaries & Wages	20-112-01	1,005,959.00	970,608.00		970,608.00	958,364.05	12,243
(B) Other Expenses	20-112-02	53,000.00	53,000.00		53,000.00	49,441.66	3,558
0003 Law Department							
(A) Salaries & Wages	20-155-01	3,418,569.00	3,278,821.00		3,268,821.00	3,217,052.88	51,768
(B) Other Expenses	20-155-02	1,967,600.00	1,811,645.00		1,811,645.00	1,743,140.33	68,504
0004 Division of Consumer Protection							
(A) Salaries & Wages	20-156-01	100.00	100.00		100.00		100
(B) Other Expenses	20-156-02	5,900.00	6,210.00		6,210.00	820.20	5,389
0005 Planning Board							
(A) Salaries & Wages	21-180-01	100.00	100.00		100.00		100
(B) Other Expenses	21-180-02	65,550.00	69,750.00		69,750.00	67,115.51	2,634

CURRENT FUND - APPROPRIATIONS

CURRENT FUND - APPROPRIATIONS

GENERAL APPROPRIATIONS (A) Operations - (continued)			Appro	priated		Expended 2018		
	FCOA	for 2019	for 2018	for 2018 By Emergency Appropriation	Total for 2018 As Modified By All Transfers	Paid or Charged	Reserved	
0013 Public Employees Award Program (N.J.S.A. 40A: 5-31)	30-421-02	100.00	100.00		100.00			
0015 Office of Cultural & Heritage Affairs								
(A) Salaries & Wages	30-420-01	523,640.00	433,240.00		433,240.00	432,179.28	1,060.	
(B) Other Expenses	30-420-02	332,460.00	294,150.00		294,150.00	251,977.97	42,172.	
TOTAL ADMINISTRATIVE AND EXECUTIVE		\$ 9,840,074.00	\$ 9,164,026.00		\$ 9,154,026.00	\$ 8,949,703.07	\$ 204,222.	
C. DEPARTMENT OF FINANCE AND ADMINISTRATION:								
0025 Division of Personnel								
(A) Salaries & Wages	20-105-01	\$ 1,365,771.00	\$ 1,298,117.00		\$ 1,248,117.00	\$ 1,212,686.53	\$ 35,430.	
(B) Other Expenses	20-105-02	460,685.00	466,185.00		466,185.00	435,698.66	30,486.	
0020 Director of Finance and Administration								
(A) Salaries & Wages	20-130-01	515,835.00	476,956.00		476,956.00	426,466.85	50,489.	
(B) Other Expenses	20-130-02	19,375.00	20,529.00		20,529.00	16,898.50	3,630.	
(S) Audit Services	20-135-08	250,000.00	245,000.00		245,000.00	245,000.00		
0021 Division of Accounts and Controls								
(A) Salaries & Wages	20-131-01	1,022,609.00	1,063,355.00		1,063,355.00	954,631.30	58,723.	
(B) Other Expenses	20-131-02	122,491.00	125,000.00		125,000.00	94,494.11	30,505.	
0022 Division of Purchasing								
(A) Salaries & Wages	20-132-01	626,635.00	584,345.00		584,345.00	542,462.04	16,882.	
(B) Other Expenses	20-132-02	30,350.00	28,000.00		28,000.00	27,103.24	896.	
0023 Division of Management Information Services								
(A) Salaries & Wages	20-140-01	100.00	100.00		100.00		100.	
(B) Other Expenses	20-140-02	2,436,562.00	2,803,235.00		2,803,235.00	2,732,659.49	70,575	

CURRENT FUND - APPROPRIATIONS

			Appro	Expended 2018			
GENERAL APPROPRIATIONS (A) Operations - (continued)	FCOA	for 2019	for 2018	for 2018 By Emergency Appropriation	Total for 2018 As Modified By All Transfers	Paid or Charged	Reserved
0024 Division of Tax Assessments							
(A) Salaries & Wages	20-150-01	483,205.00	473,508.00		473,508.00	434,410.51	39,097
(B) Other Expenses	20-150-02	7,400.00	7,500.00		7,500.00	3,002.11	4,497
0026 Insurance							
(G) Group Plans for Employees	23-220-09	51,000,000.00	53,500,000.00		53,500,000.00	47,398,540.25	6,101,459
(M) Health Benefit Waiver	23-221-09	450,000.00	450,000.00		450,000.00	402,807.61	47,192
(W) Workmans Compensation*	23-215-09	4,500,000.00	13,000,000.00		13,000,000.00	13,000,000.00	
(I) Liability Insurance*	23-210-09	4,500,000.00	13,000,000.00		13,000,000.00	13,000,000.00	
(*Insurance FdDedicated by Rider N.J.S.A. 40A:10-1)							
TOTAL DEPARTMENT OF FINANCE AND ADMINISTRATION		\$ 67,791,018.00	\$ 87,541,830.00		\$ 87,491,830.00	\$ 80,926,861.20	\$ 6,489,968
D. CONSTITUTIONAL OFFICES:							
0100 County Clerk							
(A) Salaries & Wages	20-120-01	\$ 1,535,414.00	\$ 1,484,754.00		\$ 1,484,754.00	\$ 1,424,829.09	\$ 59,924
(B) Other Expenses	20-120-02	74,305.00	73,826.00		73,826.00	72,043.53	1,782
0101 Register of Deeds & Mortgages							
(A) Salaries & Wages	20-122-01	1,657,406.00	1,566,149.00		1,566,149.00	1,442,781.92	73,367
(B) Other Expenses	20-122-02	237,296.00	245,643.00		245,643.00	242,595.39	3,047
0102 Prosecutor's Office							
(A) Salaries & Wages	25-275-01	22,580,814.00	21,399,297.00		20,949,297.00	19,904,170.40	745,126
(B) Other Expenses	25-275-02	3,390,034.00	3,359,554.00		3,359,554.00	3,337,130.65	22,423
TOTAL CONSTITUTIONAL OFFICES		\$ 29,475,269.00	\$ 28,129,223.00		\$ 27,679,223.00	\$ 26,423,550.98	\$ 905,672

			Appro		Expended 2018		
GENERAL APPROPRIATIONS (A) Operations - (continued)	FCOA	for 2019	for 2018	for 2018 By Emergency Appropriation	Total for 2018 As Modified By All Transfers	Paid or Charged	Reserved
E. THE JUDICIARY:							
0141 County Surrogate							
(A) Salaries & Wages	20-160-01	\$ 1,421,439.00	\$ 1,373,852.00		\$ 1,373,852.00	\$ 1,282,735.23	\$ 91,116.77
(B) Other Expenses	20-160-02	83,942.00	105,972.00		105,972.00	91,787.69	14,184.31
0142 Probation Department							
(B) Other Expenses	43-490-02	100.00	100.00		100.00		100.00
0146 Title IV-D Social Security Act							
(B) Other Expenses	43-491-02	100.00	100.00		100.00		100.00
TOTAL JUDICIARY		\$ 1,505,581.00	\$ 1,480,024.00		\$ 1,480,024.00	\$ 1,374,522.92	\$ 105,501.08
F. REGULATION:							
0202 County Clerk Elections							
(B) Other Expenses	20-121-02	\$ 42,000.00	\$ 37,012.00		\$ 37,012.00	\$ 36,983.18	\$ 28.82
(P) Special Election Expenses	20-121-03	1,080,000.00	1,000,000.00		1,000,000.00	913,250.93	86,749.07
0201 Board of Elections							
(A) Salaries & Wages	20-123-01	484,824.00	459,130.00		459,130.00	425,783.30	33,346.70
(B) Other Expenses	20-123-02	82,565.00	75,000.00		75,000.00	53,283.79	21,716.21
(P) Special Election Expenses	20-123-03	1,000,000.00	985,000.00		985,000.00	863,799.17	121,200.83
0203 Superintendent of Elections	20-124-02	2,608,365.00	2,477,435.00		2,477,435.00	2,250,290.17	227,144.83
0204 Weights & Measures							
(A) Salaries & Wages	22-201-01	336,511.00	355,564.00		355,564.00	316,647.80	38,916.20
(B) Other Expenses	22-201-02	500.00	500.00		500.00		500.00

			Appro	Expended 2018			
GENERAL APPROPRIATIONS (A) Operations - (continued)	FCOA	for 2019	for 2018	for 2018 By Emergency Appropriation	Total for 2018 As Modified By All Transfers	Paid or Charged	Reserved
0200 Sheriff's Office							
(A) Salaries & Wages	25-270-01	30,297,432.00	27,766,849.00		27,966,849.00	27,531,818.30	435,030.7
(B) Other Expenses	25-270-02	2,074,437.00	2,000,878.00		2,000,878.00	1,919,757.57	81,120.4
0205 Medical Examiner							
(B) Other Expenses	25-276-02	2,275,000.00	2,070,000.00		2,070,000.00	2,070,000.00	
TOTAL REGULATION		\$ 40,281,634.00	\$ 37,227,368.00		\$ 37,427,368.00	\$ 36,381,614.21	\$ 1,045,753.7
H. DEPARTMENT OF PARKS AND COMMUNITY SERVICES:							
0433 Office of Business Opportunity and Community Services							
(A) Salaries & Wages	20-170-01	\$ 358,193.00	\$ 386,989.00		\$ 386,989.00	\$ 361,805.95	\$ 25,183.0
(B) Other Expenses	20-170-02	113,825.00	77,825.00		77,825.00	58,724.75	19,100.2
0432 Division of Planning							
(A) Salaries & Wages	21-181-01	686,895.00	644,415.00		644,415.00	628,376.14	16,038.8
(B) Other Expenses	21-181-02	76,480.00	67,597.00		67,597.00	60,451.07	7,145.
0434 Division of Housing and Community Development							
(A) Salaries & Wages	21-190-01	195,909.00	222,434.00		222,434.00	166,461.80	55,972.2
(B) Other Expenses	21-190-02	213,700.00	113,700.00		113,700.00	75,928.98	37,771.0
0430 Director of Parks and Community Services							
(A) Salaries & Wages	28-370-01	529,626.00	586,344.00		586,344.00	473,818.80	62,525.2
(B) Other Expenses	28-370-02	30,400.00	38,700.00		38,700.00	19,471.14	19,228.

3. GENERAL APPROPRIATIONS (A) Operations - (continued)			Appro	Expended 2018			
	FCOA	for 2019	for 2018	for 2018 By Emergency Appropriation	Total for 2018 As Modified By All Transfers	Paid or Charged	Reserved
0431 Division of Parks							
(A) Salaries & Wages	28-375-01	7,008,283.00	6,083,736.00		6,183,736.00	6,015,181.06	168,554.9
(B) Other Expenses	28-375-02	2,847,333.00	2,630,000.00		2,830,000.00	2,699,640.44	130,359.
(T) Utilities	31-436-05	1,800,000.00	1,600,000.00		1,850,000.00	1,707,687.18	142,312.
TOTAL DEPARTMENT OF PARKS AND COMMUNITY SERVICES		\$ 13,860,644.00	\$ 12,451,740.00		\$ 13,001,740.00	\$ 12,267,547.31	\$ 684,192.
J. DEPARTMENT OF ROADS AND PUBLIC PROPERTY:							
0029 Division of Central Services							
(A) Salaries & Wages	20-133-01	\$ 693,959.00	\$ 663,596.00		\$ 668,596.00	\$ 665,251.23	\$ 3,344.
(B) Other Expenses	20-133-02	772,748.00	836,586.00		836,586.00	724,149.90	112,436
0413 Division of Engineering							
(A) Salaries & Wages	20-165-01	1,809,451.00	1,860,148.00		1,860,148.00	1,688,956.42	121,191.
(B) Other Expenses	20-165-02	67,630.00	62,630.00		62,630.00	55,586.71	7,043.
0414 Construction Board of Appeals							
(B) Other Expenses	22-195-02	24,775.00	24,775.00		24,775.00	7,152.10	17,622.
0012 Office of Emergency Management							
(A) Salaries & Wages	25-252-01	432,901.00	458,780.00		458,780.00	375,754.22	83,025
(B) Other Expenses	25-252-02	76,593.00	78,993.00		123,993.00	116,406.13	7,586.
0014 Office of the Fire Marshal							
(A) Salaries & Wages	25-265-01	106,787.00	116,119.00		126,119.00	115,869.83	10,249
(B) Other Expenses	25-265-02	3,950.00	2,500.00		4,500.00	4,316.26	183
0406 Division of Roads and Bridges							
(A) Salaries & Wages	26-290-01	1,751,589.00	1,625,901.00		1,625,901.00	1,536,919.57	63,981
(B) Other Expenses	26-290-02	1,033,022.00	1,057,522.00		1,057,522.00	910,927.45	146,594

GENERAL APPROPRIATIONS (A) Operations - (continued)			Appro		Expended 2018		
	FCOA	for 2019	for 2018	for 2018 By Emergency Appropriation	Total for 2018 As Modified By All Transfers	Paid or Charged	Reserved
0410 Office of Traffic Signals and Signs							
(A) Salaries & Wages	26-300-01	546,226.00	501,402.00		501,402.00	437,048.66	39,353.3
(B) Other Expenses	26-300-02	264,200.00	270,700.00		270,700.00	199,313.94	71,386.
0407 County Bridges							
(B) Other Expenses	26-301-02	100.00	100.00		100.00		100.
0408 Joint Bridges							
(A) Salaries & Wages	26-302-01	117,480.00	110,226.00		110,226.00	78,360.71	31,865.
(B) Other Expenses	26-302-02	133,496.00	135,826.00		135,826.00	79,832.79	55,993.
0420 Director of Roads and Public Property							
(A) Salaries & Wages	26-303-01	951,607.00	719,011.00		719,011.00	695,086.91	23,924.
(B) Other Expenses	26-303-02	49,025.00	48,475.00		48,475.00	46,676.66	1,798.
0403 Division of Buildings and Grounds							
(A) Salaries & Wages	26-310-01	13,051,825.00	12,333,778.00		12,273,778.00	12,071,871.00	101,907.
(B) Other Expenses	26-310-02	5,217,345.00	5,278,797.00		5,101,797.00	4,627,052.92	474,744
(C) Fuel	31-447-05	100.00	100.00		100.00		100.
(T) Telephone, Water & Light	31-430-05	8,800,000.00	8,800,000.00		8,625,000.00	8,300,323.22	324,676
0405 Motor Pool							
(A) Salaries & Wages	26-315-01	967,974.00	866,984.00		866,984.00	813,392.90	53,591
(B) Other Expenses	26-315-02	950,875.00	700,875.00		1,050,875.00	960,177.58	90,697.
(T) Utilities	31-460-05	582,000.00	632,000.00		632,000.00	447,686.46	184,313.
0409 Lighting of Highways & Bridges	31-435-05	1,200,000.00	1,210,000.00		1,210,000.00	1,035,432.99	174,567
TOTAL DEPARTMENT OF ROADS AND PUBLIC PROPERTY		\$ 39,605,658.00	\$ 38,395,824.00		\$ 38,395,824.00	\$ 35,993,546.56	\$ 2,202,277.

CURRENT FUND - APPROPRIATIONS

			Appro		Expended 2018		
. GENERAL APPROPRIATIONS (A) Operations - (continued)	FCOA	for 2019	for 2018	for 2018 By Emergency Appropriation	Total for 2018 As Modified By All Transfers	Paid or Charged	Reserved
K. DEPARTMENT OF HEALTH AND HUMAN SERVICES:							
Transcend							
(A) Salaries & Wages	26-316-01	\$ 1,116,305.00	\$ 1,066,613.00		\$ 1,066,613.00	\$ 846,432.02	\$ 220,180.98
(B) Other Expenses	26-316-02	531,700.00	702,386.00		702,386.00	699,553.20	2,832.80
0500 Director of Health and Human Services							
(A) Salaries & Wages	27-330-01	884,492.00	702,874.00		702,874.00	601,844.59	76,029.41
(B) Other Expenses	27-330-02	745,494.00	695,535.00		695,535.00	562,220.12	133,314.88
0515 Division of Compliance and Audits							
(A) Salaries & Wages	27-331-01	100.00	100.00		100.00		100.00
(B) Other Expenses	27-331-02	100.00	100.00		100.00		100.00
0516 Office on Aging							
(A) Salaries & Wages	27-332-01	356,759.00	319,895.00		319,895.00	287,317.91	32,577.09
(B) Other Expenses	27-332-02	35,450.00	35,450.00		35,450.00	29,368.83	6,081.17
0517 Veterans' Interments							
(A) Salaries & Wages	27-333-01	104,869.00	82,671.00		82,671.00	81,070.07	1,600.93
(B) Other Expenses	27-333-02	46,762.00	48,062.00		48,062.00	28,973.60	19,088.40
0518 Office of Disability Services							
(A) Salaries & Wages	27-334-01	159,740.00	154,649.00		154,649.00	127,781.75	26,867.25
(B) Other Expenses	27-334-02	23,900.00	23,900.00		23,900.00	21,291.58	2,608.42
0559 Division of Public Health							
(A) Salaries & Wages	27-335-01	89,063.00	137,189.00		137,189.00	107,133.36	30,055.64
(B) Other Expenses	27-335-02	1,659,520.00	1,636,220.00		1,636,220.00	1,626,980.00	9,240.00

			Appro		Expended 2018		
GENERAL APPROPRIATIONS (A) Operations - (continued)	FCOA	for 2019	for 2018	for 2018 By Emergency Appropriation	Total for 2018 As Modified By All Transfers	Paid or Charged	Reserved
0550 Division of Psychiatric Services							
(A) Salaries & Wages	27-336-01	100.00	100.00		100.00		100.00
(B) Other Expenses	27-336-02	100.00	100.00		100.00		100.00
0576 Diagnostic Shelter Program - Contractual	27-337-02	252,000.00	255,000.00		255,000.00	240,325.00	14,675.00
0552 Meadowview Psychiatric Hospital							
(A) Salaries & Wages	27-350-01	13,299,971.00	11,985,026.00		12,185,026.00	12,013,360.98	171,665.02
(B) Other Expenses	27-350-02	2,878,389.00	2,796,615.00		2,696,615.00	2,418,014.10	278,600.90
(F) Food & Kitchen Supplies	27-350-04	1,508,650.00	1,575,982.00		1,575,982.00	1,347,446.93	228,535.07
0563 Employee Health Clinic							
(A) Salaries & Wages	27-351-01	100.00	100.00		100.00		100.00
(B) Other Expenses	27-351-02	100.00	100.00		100.00		100.00
0564 T.B. Chest Clinic							
(A) Salaries & Wages	27-352-01	640,041.00	675,771.00		675,771.00	460,615.38	140,155.62
(B) Other Expenses	27-352-02	381,410.00	380,910.00		380,910.00	326,279.74	54,630.26
0507 Aid to Handicapped Adults N.J.S.A. 40:28-8.11	27-361-02	15,000.00	15,000.00		15,000.00	15,000.00	
0508 N.J. Division of Youth & Family SvcsCounty Share	27-362-02						
0509 Children's Center for Special Needs - Contractual	27-363-02	75,000.00	75,000.00		75,000.00	75,000.00	
0510 Aid to County Branch - New Jersey Association for Retarded Citizens N.J.S.A. 40:23-8.11	27-364-02	50,000.00	50,000.00		50,000.00	50,000.00	
0519 Visiting Homemaker Service - Child Abuse Services in Emergency	27-365-02	5,700.00	5,700.00		5,700.00	5,700.00	

			Appro	Expended 2018			
. GENERAL APPROPRIATIONS (A) Operations - (continued)	FCOA	for 2019	for 2018	for 2018 By Emergency Appropriation	Total for 2018 As Modified By All Transfers	Paid or Charged	Reserved
0560 Maintenance of Patients in State Institutions for							
Mental Diseases N.J.S.A. 30:4-79	27-366-02	14,080,126.00	13,840,140.00		13,840,140.00	13,840,139.00	1.00
0561 Maintenance of Patients in State Institutions for							
Mental Retarded N.J.S.A. 30:4-79	27-367-02	8,525,004.00	15,486,396.00		15,486,396.00	15,486,396.00	
0562 Project C.A.A.R.E.	27-368-02	1,090,000.00	1,100,000.00		1,100,000.00	835,275.37	264,724.63
TOTAL DEPT. OF HEALTH & HUMAN SERVICES		\$ 48,555,945.00	\$ 53,847,584.00		\$ 53,947,584.00	\$ 52,133,519.53	\$ 1,714,064.4
L. DEPARTMENT OF FAMILY SERVICES:							
0501 County Welfare Agency							
(A) Salaries & Wages	27-345-01	\$ 35,347,069.00	\$ 34,959,583.00		\$ 34,959,583.00	\$ 33,387,209.92	\$ 572,373.08
(B) Other Expenses	27-345-02	27,424,794.00	26,116,575.00		26,116,575.00	24,319,527.59	1,797,047.4
0580 Director of Family Services							
(A) Salaries & Wages	27-346-01	422,135.00	403,719.00		403,719.00	403,642.77	76.2
(B) Other Expenses	27-346-02	1,288,697.00	306,778.00		306,778.00	235,678.31	71,099.6
0581 Office of Workforce Development							
(A) Salaries & Wages	27-347-01	232,727.00	226,462.00		226,462.00	149,996.44	51,465.5
(B) Other Expenses	27-347-02	41,930.00	41,930.00		41,930.00	4,807.03	37,122.9
0502 County Assistance Programs	27-360-02	2,430,601.00	2,061,715.00		2,061,715.00	2,018,000.00	43,715.0
TOTAL DEPARTMENT OF FAMILY SERVICES		\$ 67,187,953.00	\$ 64,116,762.00		\$ 64,116,762.00	\$ 60,518,862.06	\$ 2,572,899.9

			Appro	Expended 2018			
GENERAL APPROPRIATIONS (A) Operations - (continued)	FCOA	for 2019	for 2018	for 2018 By Emergency Appropriation	Total for 2018 As Modified By All Transfers	Paid or Charged	Reserved
M. DEPARTMENT OF CORRECTIONS:							
0604 Adult Correctional Center							
(A) Salaries & Wages	25-280-01	\$ 50,000,000.00	\$ 49,200,000.00		\$ 49,200,000.00	\$ 46,502,080.33	\$ 1,197,919.6
(B) Other Expenses	25-280-02	13,283,183.00	12,078,599.00		11,678,599.00	11,652,170.05	26,428.9
(F) Food & Kitchen Supplies	25-280-04	3,380,000.00	3,250,000.00		3,250,000.00	3,201,224.60	48,775.40
(G) Payment to Municipal Authorities & Utilities	31-455-06	1,625,000.00	1,600,000.00		1,600,000.00	1,485,339.49	114,660.51
0575 Division of Juvenile Detention							
(A) Salaries & Wages	25-281-01	100.00	100.00		100.00		100.00
(B) Other Expenses	25-281-02	2,950,000.00	3,250,000.00		3,250,000.00	2,634,267.59	615,732.4 ²
(F) Food & Kitchen Supplies	25-281-04	100.00	100.00		100.00		100.00
TOTAL DEPARTMENT OF CORRECTIONS		\$ 71,238,383.00	\$ 69,378,799.00		\$ 68,978,799.00	\$ 65,475,082.06	\$ 2,003,716.94
N. DEPARTMENT OF EDUCATION:							
0801 Superintendent of Schools							
(A) Salaries & Wages	29-391-01	\$ 243,737.00	\$ 237,235.00		\$ 237,235.00	\$ 220,462.76	\$ 16,772.24
(B) Other Expenses	29-391-02	20,000.00	20,000.00		20,000.00	16,463.83	3,536.17
0802 Hudson County Community College	29-395-02	15,751,774.00	14,127,962.00		14,127,962.00	14,127,962.00	
0803 Reimbursements for Residents Attending Out of County Two Year Colleges - N.J.S.A. 18A: 64A-23	29-396-02	150,000.00	175,000.00		175,000.00	131,839.81	43,160.1
0805 Vocational School	29-400-02	31,060,000.00	29,310,000.00		29,310,000.00	29,310,000.00	
0807 Vocational School - Adult School	29-401-02						
TOTAL DEPARTMENT OF EDUCATION		\$ 47,225,511.00	\$ 43,870,197.00		\$ 43,870,197.00	\$ 43,806,728.40	\$ 63,468.60
		-					

					Appro	priated				Expend	ed 201	8
8. GENERAL APPROPRIATIONS (A) Operations - (continued)	FCOA		for 2019		for 2018	for 2018 By Emergency Appropriation	As	otal for 2018 Modified By II Transfers	Pai Chai		R	eserved
UNCLASSIFIED:												
0950 Administration of Debt Service	20-134-02	\$	600,000.00	\$	400,000.00		\$	450,000.00	\$ 38	0,975.93	\$	69,024.07
0905 Ethics Board												
(A) Salaries & Wages	20-157-01		12,886.00		12,541.00			12,541.00	1:	2,237.17		303.83
(B) Other Expenses	20-157-02		13,250.00		13,250.00			13,250.00		1,325.00		11,925.00
0990 Volunteer Fire Companies Instructions - N.J.S.A. 40:23-89	25-255-02		4,000.00		4,000.00			4,000.00		4,000.00		
Reserve for Compensated Absences	30-415-02											
0960 Advertisements and Announcements	30-422-02		100,000.00		100,000.00			100,000.00	6	6,674.36		33,325.64
TOTAL UNCLASSIFIED		\$	730,136.00	\$	529,791.00		\$	579,791.00	\$ 46	5,212.46	\$	114,578.54
SUBTOTAL OPERATIONS	34-200	\$4	38,772,926.00	\$ 44	47,581,470.00		\$4	47,581,470.00	\$ 426.08	3,339.27	\$ 18	,198,030.73

			Appro	priated		Expend	ed 2018
GENERAL APPROPRIATIONS (A) Operations - (continued)	FCOA	for 2019	for 2018	for 2018 By Emergency Appropriation	Total for 2018 As Modified By All Transfers	Paid or Charged	Reserved
Public and Private Programs Offset							
By Revenues:	xxxxxx	xxxxxxx.xx	xxxxxxxx.xx	xxxxxxxx.xx	xxxxxxxx.xx	xxxxxxxx.xx	xxxxxxxx.xx
Clean Communities Grant	41-700-07		\$ 17,728.90		\$ 17,728.90	\$ 17,728.90	
Recreational Opportunities for Individuals with Disabilities	41-702-07		20,900.00		20,900.00	20,900.00	
Council On The Arts, Local Arts Program	41-710-07	\$ 111,660.00	106,343.00		106,343.00	106,343.00	
NJ Destination Marketing Organization	41-711-07		116,000.00		116,000.00	116,000.00	
HC Justice Brennan Humanities	41-713-07						
County Historical Partnership Program	41-714-07	38,000.00	38,000.00		38,000.00	38,000.00	
NJ Destination Marketing Organization SFY	41-715-07						
Area Plan Grant	41-720-07	4,492,833.00	6,370,886.00		6,370,886.00	6,370,886.00	
Homeless & Family Shelter Strategy Contract	41-721-07	1,971,159.00	2,060,042.00		2,060,042.00	2,060,042.00	
County Comprehensive Alcoholism & Drug Abuse	41-722-07	1,137,470.00	1,169,385.00		1,169,385.00	1,169,385.00	
Human Services Advisory Council	41-723-07	69,950.00	69,950.00		69,950.00	69,950.00	
Workfirst N.J. DFD	41-725-07	160,000.00	160,000.00		160,000.00	160,000.00	
TB Health Services Grant	41-726-07		302,780.00		302,780.00	302,780.00	
TB Health Services Grant	41-727-07	225,541.00	225,541.00		225,541.00	225,541.00	
Supportive Assistance by Individuals and Families Program	41-728-07		756,583.00		756,583.00	756,583.00	
State Health Insurance Program	41-731-07		32,500.00		32,500.00	32,500.00	
Medicare & Imprv for Patients & Pro	41-735-07	40,000.00					
TB Health State Supplemental	41-736-07						

			Appro	priated		Expend	ed 2018
. GENERAL APPROPRIATIONS (A) Operations - (continued)	FCOA	for 2019	for 2018	for 2018 By Emergency Appropriation	Total for 2018 As Modified By All Transfers	Paid or Charged	Reserved
Public and Private Programs Offset							
By Revenues: (Continued)	xxxxxx	xxxxxxxx.xx	xxxxxxxx.xx	xxxxxxxx.xx	xxxxxxxx.xx	xxxxxxxx.xx	XXXXXXXXXXXXXX
Youth Incentive Program Award	41-737-07	44,551.00	44,551.00		44,551.00	44,551.00	
CWA Case Banking Equipment Grant	41-739-07	140,280.00	1,067,130.00		1,067,130.00	1,067,130.00	
Work First New Jersey DOL	41-740-07		6,203,314.00		6,203,314.00	6,203,314.00	
Work First NJ DOL Supplemental	41-741-07		250,000.00		250,000.00	250,000.00	
Workforce Investment Act	41-742-07		2,336,616.00		2,336,616.00	2,336,616.00	
Social Services for the Homeless	41-748-07						
Community Programs for Clients of the Family Court	41-760-07	307,803.00	307,803.00		307,803.00	307,803.00	
Juvenile Justice Commission - State/Community Partnership Grant	41-761-07	842,354.00	842,354.00		842,354.00	842,354.00	
Prosecutor Insurance Fraud Reimb. Program	41-764-07	250,000.00	250,000.00		250,000.00	250,000.00	
Megan's Law Grant	41-765-07						
Multi-Jurisdictional Gang, Gun & Narcotics Task Force-ARRA	41-768-07						
Juvenile Accountability Incentive Block Grant	41-769-07						
Body Armor Replacement Program	41-770-07	63,470.11					
Crime Victims Assistance	41-772-07	527,900.00					
H.C. SART/SANE Program	41-773-07	99,716.00	66,758.00		66,758.00	66,758.00	
Homeland Security Grant	41-774-07		545,503.74		545,503.74	545,503.74	
HC Safe Communities Grant	41-775-07	63,300.00	62,400.00		62,400.00	62,400.00	

			Appro	priated		Expend	ed 2018
3. GENERAL APPROPRIATIONS (A) Operations - (continued)	FCOA	for 2019	for 2018	for 2018 By Emergency Appropriation	Total for 2018 As Modified By All Transfers	Paid or Charged	Reserved
Public and Private Programs Offset							
By Revenues: (Continued)	xxxxxx	xxxxxxxx.xx	xxxxxxxx.xx	xxxxxxxx.xx	XXXXXXXXX.XX	xxxxxxxx.xx	xxxxxxxx.xx
Juvenile Detention Alternatives Initiative	41-776-07	120,000.00	124,000.00		124,000.00	124,000.00	
Urban Area Security Intitiative Grant	41-778-07		325,000.00		325,000.00	325,000.00	
Urban Areas Security Initiative Grant	41-779-07						
Victim and Witness Advocacy Fund Supplemental	41-784-07						
Subregional - Transportation Planning Grant	41-790-07						
Subregional - Transportation Planning Grant	41-795-07		113,296.00		113,296.00	113,296.00	
Unified Planning Work Program	41-796-07						
Pedestrian Safety Grant	41-797-07		50,000.00		50,000.00	50,000.00	
Alliance to Prevent Alcoholism & Drug Abuse	41-800-07		608,898.00		608,898.00	608,898.00	
N.J. Transit Corp Senior Citizens & Disabled Residents Transportation Assistance Act	41-801-07	1,344,473.57	1,068,989.43		1,068,989.43	1,068,989.43	
Wastewater Management Plan	41-809-07		60,000.00		60,000.00	60,000.00	
Municipal Alliance to Prevent Alcohol and Drug Abuse	41-810-07						
Green Communities Grant	41-811-07						
Office on Aging Supplemental	41-812-07						
NJ Council for the Humanities	41-813-07						
NJ BPU TC DER Microgrid Study	41-814-07						
NJ Electric Vehicle Workplace Charge	41-815-07						

			Appro	priated		Expend	ed 2018
GENERAL APPROPRIATIONS (A) Operations - (continued)	FCOA	for 2019	for 2018	for 2018 By Emergency Appropriation	Total for 2018 As Modified By All Transfers	Paid or Charged	Reserved
Public and Private Programs Offset							
By Revenues: (Continued)	xxxxxx	xxxxxxxx.xx	xxxxxxxx.xx	xxxxxxxx.xx	xxxxxxxx.xx	xxxxxxxx.xx	xxxxxxxx.xx
Med. Assist. Treatment Substance Abuse	41-816-07		200,000.00		200,000.00	200,000.00	
NJCDD - PAL	41-818-07		10,000.00		10,000.00	10,000.00	
Child Advocacy Center Development	41-819-07	551,975.00					
Emergency Management Agency Assistance Grant	41-827-07	55,000.00	55,000.00		55,000.00	55,000.00	
Hazard Mitigation Grant Program	41-828-07		187,500.00		187,500.00	187,500.00	
Access and Functional Needs Program	41-829-07						
Detention Facility Incentive Grant	41-830-07						
Drive Sober of Get Pulled Over	41-831-07		5,500.00		5,500.00	5,500.00	
Drunk Driving Enforcement Fund	41-833-07	4,360.51					
Click It or Ticket	41-834-07		5,500.00		5,500.00	5,500.00	
Distracted Driving	41-835-07	40,000.00	40,000.00		40,000.00	40,000.00	
Ed Byrne Memorial Justice Assistance Grant	41-850-07						
Second Chance Prisoner Reentry	41-852-07						
COPS Grant	41-858-07						
Stop School Violence Prevention	41-859-07		500,000.00		500,000.00	500,000.00	
HIV Emergency Relief Formula Grant	41-860-07	2,944,855.00	2,989,574.00		2,989,574.00	2,989,574.00	
HIV Emergency Relief Supplemental Grant	41-861-07	1,644,459.00	1,608,939.00		1,608,939.00	1,608,939.00	
Minority AIDS Initiative Program	41-862-07	458,138.00	460,651.00		460,651.00	460,651.00	

			Appro	priated		Expend	ed 2018
8. GENERAL APPROPRIATIONS (A) Operations - (continued)	FCOA	for 2019	for 2018	for 2018 By Emergency Appropriation	Total for 2018 As Modified By All Transfers	Paid or Charged	Reserved
Public and Private Programs Offset							
By Revenues: (Continued)	XXXXXX	xxxxxxxx.xx	xxxxxxxx.xx	xxxxxxxx.xx	xxxxxxxx.xx	xxxxxxxx.xx	xxxxxxx.xx
LEAP Linking to Employment Activities for Prerelease	40-883-07						
HUD - Lead Hazard Reduction Demonstration (LHRD)	40-884-07						
HCST Summer Youth Program	41-901-07	1,000.00	27,000.00		27,000.00	27,000.00	
Frequent User System Engagement	41-909-07						
Kessler Foundation Project SEARCH	41-910-07						
OBOCS - F. Guarini Donation	41-911-07						
Culture & Heritage - F. Guarini Donation	41-912-07						
IBF - JJ Braddock Unveiling Program	41-913-07		2,500.00		2,500.00	2,500.00	

				Appro	priated		Expend	ed 2018
. GENE	ERAL APPROPRIATIONS (A) Operations - (continued)	FCOA	for 2019	for 2018	for 2018 By Emergency Appropriation	Total for 2018 As Modified By All Transfers	Paid or Charged	Reserved
	Public and Private Programs Offset							
	By Revenues: (Continued)	хххххх	xxxxxxxx.xx	xxxxxxxx.xx	xxxxxxxx.xx	xxxxxxxx.xx	xxxxxxxx.xx	xxxxxxxx.xx
			_					
			-					
			-					
0031	Matching Funds for Grants	41-999-02	75,000.00	75,000.00		75,000.00		75,000.00
Total	Public and Private Programs Offset By Revenues	40-999	\$ 17,825,248.19	\$ 31,940,416.07		\$ 31,940,416.07	\$ 31,865,416.07	\$ 75,000.00
	Total Operations {Item 8(A)}	34-199	\$ 456,598,174.19	\$ 479,521,886.07		\$ 479,521,886.07	\$ 457,948,755.34	\$ 18,273,030.73
В.	Contingent	35-470-02	30,000.00	30,000.00	xxxxxxxx.xx	30,000.00		15,000.00
	Total Operations Including Contingent	34-201	\$ 456,628,174.19	\$ 479,551,886.07		\$ 479,551,886.07	\$ 457,948,755.34	\$ 18,288,030.73
	Detail							
	Salaries and Wages	34-201-1	201,375,743.00	192,258,630.00		192,213,630.00	183,715,621.86	5,198,008.14
	Other Expenses (Including Contingent)	34-201-2	255,252,431.19	287,293,256.07		287,338,256.07	274,233,133.48	13,090,022.59

			Approp	riated		Expende	ed 2018
8. GENERAL APPROPRIATIONS (C) Capital Improvements	FCOA	for 2019	for 2018	for 2018 By Emergency Appropriation	Total for 2018 As Modified By All Transfers	Paid or Charged	Reserved
Down Payments on Improvements	44-902						
7000 Capital Improvement Fund	44-900-02	\$ 3,000,000.00	\$ 5,000,000.00		\$ 5,000,000.00	\$ 5,000,000.00	
7020 Facility Lease Revenue Bonds - Various Projects	44-901-02	8,765,376.27	9,655,707.52		9,655,707.52	8,761,707.54	
7015 Correctional Facility - Lease Financing	44-902-02	13,427,625.00	13,420,825.00		13,420,825.00	13,420,825.00	
7025 Facility Lease Revenue Bonds - Admin. Bldg.	44-903-02						
7030 Facility Lease Revenue Bonds - County Plaza	44-904-02	3,680,700.00	3,684,775.00		3,684,775.00	3,459,775.00	
County Secured Lease Revenue Bonds - Vocational Tech	44-905-02	9,978,200.00	4,018,900.00		4,018,900.00	4,018,900.00	

			Appro	priated		Expend	ed 2018
8. GENERAL APPROPRIATIONS (C) Capital Improvements - (continued)	FCOA	for 2019	for 2018	for 2018 By Emergency Appropriation	Total for 2018 As Modified By All Transfers	Paid or Charged	Reserved
Total Capital Improvements	44-999	\$ 38,851,901.27	\$ 35,780,207.52		\$ 35,780,207.52	\$ 34,661,207.54	\$-

		Appro	Expended 2018			
FCOA	for 2019	for 2018	for 2018 By Emergency Appropriation	Total for 2018 As Modified By All Transfers	Paid or Charged	Reserved
ххххххх						
45-920-02	\$ 205,000.00	\$ 185,000.00		\$ 185,000.00	\$ 185,000.00	xxxxxxxxx.xx
45-921-02	720,000.00	485,000.00		485,000.00	485,000.00	xxxxxxxxx.xx
45-922-02	5,285,000.00	6,070,000.00		6,070,000.00	6,070,000.00	xxxxxxxxx.xx
45-923-02	5,260,000.00	4,505,000.00		4,505,000.00	4,505,000.00	xxxxxxxxx.xx
45-924-02	14,388,125.00	14,146,250.00		14,146,250.00	14,146,250.00	xxxxxxxxx.xx
45-925-02	20,000,000.00	20,000,000.00		20,000,000.00		xxxxxxxxx.xx
xxxxxxx						
45-930-02	216,358.76	221,908.76		221,908.76	221,908.76	xxxxxxxx.xx
45-931-02	496,043.76	521,343.76		521,343.76	521,343.77	xxxxxxxxxx.xx
45-932-02	1,805,502.50	1,686,901.66		1,686,901.66	1,686,901.65	xxxxxxxxx.xx
45-933-02	2,270,625.00	2,091,440.00		2,091,440.00	2,091,440.02	xxxxxxxxx.xx
45-934-02	5,546,771.74	6,105,766.06		6,105,766.06	6,105,766.07	xxxxxxxxx.xx
45-935-02	8,062,388.29	4,851,525.01		4,851,525.01	4,851,524.90	xxxxxxxxx.xx
45-936-02						xxxxxxxx.xx
	xxxxxxx 45-920-02 45-921-02 45-922-02 45-923-02 45-924-02 45-925-02 xxxxxx 45-931-02 45-933-02 45-933-02 45-933-02 45-933-02 45-933-02 45-935-02	1000 1000 10000 10000 10000 </td <td>FCOA for 2019 for 2018 xxxxxxx </td> <td>FCOA for 2019 for 2018 for 2018 for 2018 Emergency Appropriation XXXXXX </td> <td>FCOA for 2019 for 2018 for 2018 By Emergency Appropriation Total for 2018 By All Transfers XXXXXX </td> <td>FCOA for 2019 for 2018 for 2018 By Emergency Appropriation Total for 2018 As Modified By All Transfers Paid or Charged xxxxxxx </td>	FCOA for 2019 for 2018 xxxxxxx	FCOA for 2019 for 2018 for 2018 for 2018 Emergency Appropriation XXXXXX	FCOA for 2019 for 2018 for 2018 By Emergency Appropriation Total for 2018 By All Transfers XXXXXX	FCOA for 2019 for 2018 for 2018 By Emergency Appropriation Total for 2018 As Modified By All Transfers Paid or Charged xxxxxxx

			Appro	priated		Expend	ed 2018
8. GENERAL APPROPRIATIONS (D) County Debt Service (continued)	FCOA	for 2019	for 2018	for 2018 By Emergency Appropriation	Total for 2018 As Modified By All Transfers	Paid or Charged	Reserved
5. Green Trust Loan Program:		xxxxxxx.xx	xxxxxxx.xx	xxxxxxx.xx	xxxxxxx.xx	xxxxxxxx.xx	xxxxxxxxx.xx
7230 Loan Repayments for Principal and Interest	45-940-02	375,419.21	375,419.19		375,419.19	325,419.20	xxxxxxxx.xx
							xxxxxxxxx.xx
							xxxxxxxxx.xx
							xxxxxxxxx.xx
							xxxxxxxxx.xx
							xxxxxxxxx.xx
							xxxxxxxxx.xx
							xxxxxxxxx.xx
							xxxxxxxxx.xx
							xxxxxxxxx.xx
							xxxxxxxxx.xx
							xxxxxxxxx.xx
							xxxxxxxxx.xx
							xxxxxxxxx.xx
							xxxxxxxxx.xx
							xxxxxxxxx.xx
							xxxxxxxxx.xx
							xxxxxxxxx.xx
							xxxxxxxxx.xx
							xxxxxxxxx.xx
							xxxxxxxxx.xx
Total County Debt Service	45-999	\$ 64,631,234.26	\$ 61,245,554.44		\$ 61,245,554.44	\$ 41,195,554.37	xxxxxxxx.xx

			Appro	priated		Expend	led 2018
GENERAL APPROPRIATIONS (E) Deferred Charges and Statutory Expenditures - County	FCOA	for 2019	for 2018	for 2018 By Emergency Appropriation	Total for 2018 As Modified By All Transfers	Paid or Charged	Reserved
(1) Deferred Charges	хххххх	xxxxxxxx.xx	xxxxxxxx.xx	xxxxxxxx.xx	xxxxxxx.xx	xxxxxxxx.xx	xxxxxxxxx.xx
Emergency Authorizations	46-870-02			xxxxxxx.xx			xxxxxxxxx.xx
Special Emergency Authorizations -				xxxxxxxx.xx			xxxxxxxxx.xx
5 Years (N.J.S. 40A: 4-55 & 40A: 4-55.8)	46-872-02			xxxxxxxx.xx			xxxxxxxxx.xx
Special Emergency Authorizations-				xxxxxxxx.xx			xxxxxxxxx.xx
3 Years (N.J.S. 40A: 4-55.1 & 40A: 4-55.13)	46-871-02			xxxxxxxx.xx			xxxxxxxxx.xx
8000 Prior Year Bills	30-410-02			xxxxxxxx.xx			xxxxxxxxxx.xx
2018 Hudson County Schools of Technology		\$ 9,358.82		XXXXXXXXX.XX			XXXXXXXXXXXXXXX
2018 Northeast Auto & Truck Parts LLC		494.35		XXXXXXXX.XX			XXXXXXXXXX.XX
2018 M & G Auto Parts, Inc.		796.85		XXXXXXXX.XX			XXXXXXXXXXXXXXX
2018 M & G Auto Parts, Inc.		355.25		XXXXXXXX.XX			XXXXXXXXXXXXXXX
2018 M & G Auto Parts, Inc.		461.04		XXXXXXXXX.XX			XXXXXXXXXXXXXXX
2018 M & G Auto Parts, Inc.		52.70		XXXXXXXX.XX			XXXXXXXXXXXXXXX
2018 Northeast Auto & Truck Parts LLC		767.34		XXXXXXXXX.XX			XXXXXXXXXXXXXXX
2018 M & G Auto Parts, Inc.		630.41		XXXXXXXX.XX			XXXXXXXXXXXXXXX
2018 M & G Auto Parts, Inc.		488.03		XXXXXXXX.XX			XXXXXXXXX.XX
2018 Northeast Auto & Truck Parts LLC		1,563.01		XXXXXXXX.XX			XXXXXXXXXX.XX
2018 M & G Auto Parts, Inc.		448.20		XXXXXXXX.XX			XXXXXXXXXXXXXXX
2018 Northeast Auto & Truck Parts LLC		927.84		XXXXXXXX.XX			XXXXXXXXXX.XX
2018 M & G Auto Parts, Inc.		591.30		XXXXXXXX.XX			XXXXXXXXXX.XX
2018 Northeast Auto & Truck Parts LLC		1,817.50		xxxxxxxx.xx			xxxxxxxxx.xx
2018 M & G Auto Parts, Inc.		871.49		xxxxxxxx.xx			xxxxxxxxx.xx

				Expended 2018			
GENERAL APPROPRIATIONS (E) Deferred Charges and Statutory Expenditures - County (continued)	FCOA	for 2019	for 2018	for 2018 By Emergency Appropriation	Total for 2018 As Modified By All Transfers	Paid or Charged	Reserved
2018 Northeast Auto & Truck Parts LLC		1,449.43		xxxxxxx.xx			xxxxxxxx.xx
2018 M & G Auto Parts, Inc.		821.49		xxxxxxxx.xx			xxxxxxxxx.xx
2018 Northeast Auto & Truck Parts LLC		601.82		xxxxxxxx.xx			xxxxxxxxx.xx
2018 Petrochoice		8,399.00		xxxxxxxx.xx			xxxxxxxxx.xx
2018 M & G Auto Parts, Inc.		589.55		xxxxxxx.xx			xxxxxxxxx.xx
2018 M & G Auto Parts, Inc.		273.46		xxxxxxxx.xx			xxxxxxxx.xx
2018 M & G Auto Parts, Inc. 2018 M & G Auto Parts, Inc.		499.02 905.30		XXXXXXXXXXXXX XXXXXXXXXXXXXXXXXXXXXXXX			XXXXXXXXXXXXXXXXXXXXXXXXXXXXXXXXXXXXXX
2018 M & G Auto Parts, Inc.		615.65		XXXXXXXXX.XX			XXXXXXXXXXXXXXXXXXXXXXXXXXXXXXXXXXXXXXX
2018 M & G Auto Parts, Inc.		1,046.09		XXXXXXXXXXXXXXXXXXXXXXXXXXXXXXXXXXXXXX			XXXXXXXXXXXXXXXXXXXXXXXXXXXXXXXXXXXXXXX
2018 Northeast Auto & Truck Parts LLC		1,486.31		XXXXXXXXXXXXX			XXXXXXXXXXXXXXXXXXXXXXXXXXXXXXXXXXXXXXX
2018 Northeast Auto & Truck Parts LLC		778.07		XXXXXXXXXXXXX			XXXXXXXXXXXXXXXXXXXXXXXXXXXXXXXXXXXXXX
2018 Northeast Auto & Truck Parts LLC		1,670.48		XXXXXXXX.XX			XXXXXXXXXX.XX
2018 M & G Auto Parts, Inc.		835.58		XXXXXXXX.XX			XXXXXXXXXXXXXXX
2018 M & G Auto Parts, Inc.		233.48		XXXXXXXX.XX			XXXXXXXXXX.XX
2018 M & G Auto Parts, Inc.		787.44		XXXXXXXXX.XX			XXXXXXXXXX.XX
2018 Northeast Auto & Truck Parts LLC		995.20		XXXXXXXX.XX			XXXXXXXXXX.XX
2018 Northeast Auto & Truck Parts LLC		1,555.82		XXXXXXXX.XX			XXXXXXXXXX.XX
2018 M & G Auto Parts, Inc.		1,040.25		XXXXXXXX.XX			XXXXXXXXXXXXXX
2018 M & G Auto Parts, Inc.		328.34		XXXXXXXX.XX			XXXXXXXXXX.XX
2018 M & G Auto Parts, Inc.		1,279.07		xxxxxxx.xx			xxxxxxxxx.xx
2018 M & G Auto Parts, Inc.		1,160.01		xxxxxxx.xx			xxxxxxxxx.xx

CURRENT FUND - APPROPRIATIONS

			Appro	priated		Expend	Expended 2018	
. GENERAL APPROPRIATIONS (E) Deferred Charges and Statutory Expenditures - County (continued)	FCOA	for 2019	for 2018	for 2018 By Emergency Appropriation	Total for 2018 As Modified By All Transfers	Paid or Charged	Reserved	
2018 M & G Auto Parts, Inc. 2018 M & G Auto Parts, Inc. 2018 Northeast Auto & Truck Parts LLC		562.37 441.30 1,144.73		XXXXXXXXXXXXX XXXXXXXXXXXXXXXXXXXXXXXX			XXXXXXXXXXXXXX XXXXXXXXXXXXXXXXXXXXXXX	
2018 Northeast Auto & Truck Parts LLC 2018 M & G Auto Parts, Inc. 2018 Northeast Auto & Truck Parts LLC		176.99 1,632.02 2,332.10		XXXXXXXXXXXX XXXXXXXXXXXXXXXXXXXXXXXXX			XXXXXXXXXXXXXX XXXXXXXXXXXXXXXXXXXXXXX	
2018 M & G Auto Parts, Inc. 2018 Northeast Auto & Truck Parts LLC 2018 M & G Auto Parts, Inc.		730.43 1,547.54 251.04		XXXXXXXXXXXX XXXXXXXXXXXXXXXXXXXXXXXXX			XXXXXXXXXXXXXX XXXXXXXXXXXXXXXXXXXXXXX	
2018 Truchan Bros Auto & Towing Inc. 2018 Ajaco Towing Inc. 2018 Tumino's Towing Inc.		540.00 1,908.50 150.00		XXXXXXXXXXXXX XXXXXXXXXXXXXXXXXXXXXXXX			XXXXXXXXXXXXXXX XXXXXXXXXXXXXXXXXXXXXX	
2018 Northeast Auto & Truck Parts LLC 2018 M & G Auto Parts, Inc. 2018 M & G Auto Parts, Inc.		1,384.54 420.90 1,542.40		XXXXXXXXXXXXX XXXXXXXXXXXXXXXXXXXXXXXX			XXXXXXXXXXXXXX XXXXXXXXXXXXXXXXXXXXXXX	
2018 Logan Towing Inc. 2018 Tumino's Towing Inc.		212.00 346.00		XXXXXXXXXXXXX XXXXXXXXXXXXXXXXXXXXXXXX			XXXXXXXXXXXXXXXXXXXXXXXXXXXXXXXXXXXXXX	
				xxxxxxxxx.xx xxxxxxxx.xx			xxxxxxxxxx.xx xxxxxxxxx.xx	
8920 Deferred Charges to Future Taxation - Unfunded:				xxxxxxxx.xx			xxxxxxxxx.xx	
Various Capital Improvements, Total Deferred Charges	46-873 46-999	500,000.00 \$ 562,297.85	6,500,000.00 \$ 6,500,000.00	xxxxxxxx.xx xxxxxxx.xx	6,500,000.00 \$ 6,500,000.00	6,500,000.00 \$ 6,500,000.00	\$-	

			Approp	oriated		Expend	led 2018
GENERAL APPROPRIATIONS (E) Deferred Charges and Statutory Expenditures - County (continued)	FCOA	for 2019	for 2018	for 2018 By Emergency Appropriation	Total for 2018 As Modified By All Transfers	Paid or Charged	Reserved
(2) Statutory Expenditures	xxxxxx	xxxxxxx.xx	xxxxxxxx.xx	xxxxxxxx.xx	xxxxxxx.xx	xxxxxxxx.xx	xxxxxxxxx.xx
Contribution to:							
8911 New Jersey State Disability Insurance	23-211-09	\$ 800,000.00	\$ 800,000.00		\$ 800,000.00	\$ 752,050.99	\$ 47,949
8910 Unemployment Compensation Ins. (N.J.S.A. 43:21-3 et seq.)	23-225-09	300,000.00	300,000.00		300,000.00	300,000.00	
8900 Public Employees' Retirement System	36-471-02	14,782,957.15	13,568,775.11		13,568,775.11	13,568,775.11	
8901 Social Security System (O.A.S.I)	36-472-02	13,375,000.00	13,375,000.00		13,375,000.00	13,107,591.09	267,408
8912 Deferred Contribution Retirement Program	36-473-02	65,000.00	65,000.00		65,000.00	50,877.13	14,122
8904 Consolidated Police & Firemen's Pension Fund	36-474-02	6,500.00	25,000.00		25,000.00	21,719.47	3,280
8903 Police & Firemen's Pension Fund	36-475-02	14,175,135.00	13,232,283.40		13,232,283.40	13,232,283.40	
8902 Hudson County Employees Pension Fund	36-476-02	1,525,000.00	1,525,000.00		1,525,000.00	1,525,000.00	
8906 Court Attendants' Pension Fund	36-477-02	420,000.00	432,000.00		432,000.00	372,723.39	59,276
8907 Non-Contributory County Pension Fund	36-478-02	2,500,000.00	2,500,000.00		2,500,000.00	2,270,457.98	229,542
8908 Veterans' Pension Fund	36-479-02	100.00	100.00		100.00		100
Total Statutory Expenditures	36-999	\$ 47,949,692.15	\$ 45,823,158.51		\$ 45,823,158.51	\$ 45,201,478.56	\$ 621,679
Total Deferred Charges and Statutory							
Expenditures - County	34-209	\$ 48,511,990.00	\$ 52,323,158.51		\$ 52,323,158.51	\$ 51,701,478.56	\$ 621,679
(F) Judgements	37-480	\$ 100.00	\$ 100.00		\$ 100.00		
(G) Cash Deficit of Preceding Year	46-885			xxxxxxxx.xx			xxxxxxxxx.
9. Total General Appropriations		\$ 608,623,399.72	\$ 628,900,906.54		\$ 628,900,906.54	\$ 585,506,995.81	\$ 18,909,710

			Appro	priated		Expend	ed 2018
8. GENERAL APPROPRIATIONS Summary of Appropriations	FCOA	for 2019	for 2018	for 2018 By Emergency Appropriation	Total for 2018 As Modified By All Transfers	Paid or Charged	Reserved
(A) Operations:	хххххх						
Subtotal Operations	34-200	\$ 438,772,926.00	\$ 447,581,470.00		\$ 447,581,470.00	\$ 426,083,339.27	\$ 18,198,030.73
Public & Private Progs. Offset by Revs.	40-999	17,825,248.19	31,940,416.07		31,940,416.07	31,865,416.07	75,000.00
(B) Contingent	35-470	30,000.00	30,000.00		30,000.00		15,000.00
Total Operations Including Contingent	34-201	\$ 456,628,174.19	\$ 479,551,886.07		\$ 479,551,886.07	\$ 457,948,755.34	\$ 18,288,030.73
(C) Capital Improvements	44-999	\$ 38,851,901.27	\$ 35,780,207.52		\$ 35,780,207.52	\$ 34,661,207.54	
(D) Total Debt Service	45-999	\$ 64,631,234.26	\$ 61,245,554.44		\$ 61,245,554.44	\$ 41,195,554.37	
(E) (1) Total Deferred Charges	46-999	562,297.85	6,500,000.00		6,500,000.00		001.070.0
(2) Total Statutory Expenditures	36-999	47,949,692.15	45,823,158.51		45,823,158.51	45,201,478.56	621,679.9
Total Deferred Charges and Statutory Expenditures - County	34-209	\$ 48,511,990.00	\$ 52,323,158.51		\$ 52,323,158.51	\$ 51,701,478.56	\$ 621,679.95
(F) Judgements	37-480	\$ 100.00	\$ 100.00		\$ 100.00		
(G) Cash Deficit	46-885						
Total General Appropriations	34-499	\$ 608,623,399.72	\$ 628,900,906.54		\$ 628,900,906.54	\$ 585,506,995.81	\$ 18,909,710.68

Dedication by Rider - (N.J.S. 40A:4-39) "The dedicated revenues anticipated during the year 2019 from Motor Vehicle Fines; Solid Fuel Licenses and Poultry Licenses; Bequest, Escheat; Unemployment Compensation Insurance; Reimbursement for Sale of Gasoline to State Automobiles; County Assistance Programs; Housing and Community Development Act of 1974; Various Programs of Welfare; County Board of Taxation Filing Fees N.J.S.A. 54:3-21.3a; Prosecutor Law Enforcement Trust Fund; County Clerk Filing Fees; Disposal of Forfeited Property (P.L.1986, C.135); Register of Deeds and Mortgages; Surrogate's Office - Return of Fees (P.L.1988, C.109); Forensic Laboratory Fees (N.J.S.A. 2C:35-20 and P.L. 1988, C.44); Juror Compensation N.J.S.A. 2C:36A-1 et seq.; Developer's Escrow Fund (N.J.S.A. 40:55D-53.1); Parking Offenses Adjudication Act (P.L.1989, C.137); Weights and Measures N.J.A.C. 13:47F-1.5; County Sheriff Dedicated Trust N.J.S.A 22A: 4-8.1; Open Space, Recreation, Farmland and Historic Preservation Trust; Outside Employment of Off-Duty Sheriff's Officer; Self Insurance Programs (N.J.S.A. 40A:10-1 et seq.); Homeless Trust Fund N.J.S. 22A:4-17; Sheriff's Forfeited Funds Disposal of Forfeited Property (P.L.1986, C.135); Accumulated Absences N.J.A.C. 5:30-15; Recreation Activities from Donations Tree Planting Program-Acceptance of Bequests and Gifts N.J.S.A. 40A: 5-29; Storm Recovery Trust Fund P.L.2013, C.271 (N.J.S.A. 40A:4-62.1; Inmate Welfare Trust Fund; are hereby anticipated as revenue and are hereby appropriated for the purposes to which said revenue is dedicated by statute or other legal requirement."

(Insert additional, appropriate titles in space above when applicable, if resolution for "Rider" has been approved by the Director)

DEDICATED AFFORDABLE HOUSING UTILITY BUDGET

10. DEDICATED REVENUES FROM	FCOA		Anticipated				
AFFORDABLE HOUSING UTILITY		for 2019	for 2018				
Operating Surplus Anticipated	08-501	\$ 250.00	\$ 250.00	\$ 250.00			
Operating Surplus Anticipated with Prior Written Consent of Director of Local Government Services	08-502						
Total Operating Surplus Anticipated	08-500	\$ 250.00	\$ 250.00	\$ 250.00			
Interest on Investments	08-503						
Miscellaneous Revenues Anticipated	08-500						
Special Items of General Revenue Anticipated with Prior Written Consent of Director of Local Government Services		xxxxxxx	ххххххх	xxxxxxxx.xx			
Deficit (General Budget)	08-549						
Total Affordable Housing Utility Revenues	08-599	\$ 250.00	\$ 250.00	\$ 250.00			

			Appro	priated		Expend	ed 2018
11. APPROPRIATIONS FOR AFFORDABLE HOUSING UTILITY	FCOA	for 2019	for 2018	for 2018 By Emergency Appropriation	Total for 2018 As Modified By All Transfers	Paid or Charged	Reserved
Operating:	хххххх	****	****	****	****	****	xxxxxxxxxxx
(A) Salaries & Wages	55-501						
(B) Other Expenses	55-502	\$ 250.00	\$ 250.00		\$ 250.00	\$ 250.00	
Capital Improvements:	XXXXXX	xxxxxxxxxxx	xxxxxxxxxxx	xxxxxxxxxxx	xxxxxxxxxxx	xxxxxxxxxxx	xxxxxxxxxxx
Down Payments on Improvements	55-510						
Capital Improvement Fund	55-511			xxxxxxxxxxxx			
Capital Outlay	55-512						
Debt Service:	xxxxx	xxxxxxxxxxx	xxxxxxxxxxx	xxxxxxxxxxx	xxxxxxxxxxx	xxxxxxxxxxx	*****
Payment of Bond Principal	55-520						xxxxxxxxxxx
Payment of Bond Anticipation Notes and							xxxxxxxxxxx
Capital Notes	55-521						*****
Interest on Bonds	55-522						*****
Interest on Notes	55-523						*****
Sinking Fund Requirement	55-524						*****

			Appro	priated		Expend	ed 2018
1. APPROPRIATIONS FOR AFFORDABLE HOUSING UTILITY (continued)	FCOA	for 2019	for 2018	for 2018 By Emergency Appropriation	Total for 2018 As Modified By All Transfers	Paid or Charged	Reserved
Deferred Charges and Statutory Expenditures:	хххххх	****	*****	*****	*****	****	xxxxxxxxxxx
Deferred Charges:	хххххх	****	****	xxxxxxxxxxxx	*****	xxxxxxxxxxxx	*****
Emergency Authorizations	55-530			xxxxxxxxxxxx			*****
				xxxxxxxxxxxx			xxxxxxxxxxx
				xxxxxxxxxxxx			xxxxxxxxxx
				xxxxxxxxxxxx			xxxxxxxxxx
Statutory Expenditures:	хххххх	*****	xxxxxxxxxxxx	xxxxxxxxxxxx	xxxxxxxxxxxx	xxxxxxxxxxx	xxxxxxxxxx
Contribution To:							
Public Employees' Retirement System	55-540						
Social Security System (O.A.S.I)	55-541						
Unemployment Compensation Insurance							
(N.J.S.A. 43:21-3 et seq.)	55-542						
New Jersey State Disability Insurance	55-543						
Judgements	55-531						
Deficit in Operation in Prior Years	55-532			xxxxxxxxxxxx			xxxxxxxxxx
Surplus (General Budget)	55-545			*****			xxxxxxxxxx
TOTAL AFFORDABLE HOUSING							
UTILITY APPROPRIATIONS	55-599	\$ 250.00	\$ 250.00	\$-	\$ 250.00	\$ 250.00	\$

APPENDIX TO BUDGET STATEMENT

COMPARATIVE STATEMENT OF CURRENT FUND OPERATIONS AND CHANGE IN

CURRENT FUND BALANCE SHEET - DECEMBER 31, 2018

CURRENT SURPLUS

ASSETS		
Cash and Investments	11101-00	\$ 202,781,822.09
State Road Aid Allotments Receivable	11102-00	
Receivables with Offsetting Reserves:	хххххх	xxxxxxxxxxxx
Taxes Receivable	11103-00	5,209,158.00
Other Receivables	11106-00	258,773.40
Deferred Charges Required to be in 2018 Budget	11107-00	
Deferred Charges Required to be in Budgets		
Subsequent to 2018	11108-00	
Total Assets	11109-00	\$ 208,249,753.49
LIABILITIES, RESERVES A	ND SURPLUS	
*Cash Liabilities	21101-00	\$ 147,635,878.19
Reserve for Receivables	21102-00	5,209,158.00
Surplus	21103-00	55,404,717.30
Total Liabilities, Reserves and Surplus	21104-00	\$ 208,249,753.49

		Year 2018	Year 2017
Surplus Balance, January 1st	23101-00	\$ 67,058,802.94	\$ 74,354,822.24
Current Revenue On A Cash Basis:			
Current Taxes			
*(Percentage Collected: 2018 - 100%, 2017 - 100%)	23102-00	361,680,876.11	350,543,753.11
Delinquent Taxes	23103-00		
Other Revenues and Additions to Income	23104-00	210,118,576.15	155,268,907.84
Total Funds	23105-00	\$ 638,858,255.20	\$ 580,167,483.19
EXPENDITURES AND TAX REQUIREMENTS:			
Budget Appropriations	23106-00	\$ 583,365,052.83	\$ 513,068,855.86
Other Expenditures and Deduction from Income	23110-00	88,485.07	39,824.39
Total Expenditures and Tax Requirements	23111-00	\$ 583,453,537.90	\$ 513,108,680.25
Less: Expenditures to be Raised by Future Taxes	23112-00		
Total Adjusted Expenditures and Tax Requirements		\$ 583,453,537.90	\$ 513,108,680.25
Surplus Balance - December 31st	23114-00	\$ 55,404,717.30	\$ 67,058,802.94

*Nearest even percentage may be used.

PROPOSED USE OF CURRENT FUND SURPLUS IN 2019 BUDGET

Surplus Balance - December 31st, 2018	23115-00	\$ 55,404,717.30
Current Surplus Anticipated in 2019 Budget	23116-00	47,000,000.00
Surplus Balance Remaining	23117-00	\$ 8,404,717.30

	2019 CAPITAL BUDGET AND CAPITAL IMPROVEMENT PROGRAM							
funds. Rather it is a document us described in this section must be g	Annual Budget pursuant to N.J.A.C. 5:30-4. It does not in itself confer any authorization to raise or expend ed as part of the local unit's planning and management program. Specific authorization to expend funds for purposes granted elsewhere, by a separate bond ordinance, by inclusion of a line item in the Capital Improvement Section of this e money from the Capital Improvement Fund, or other lawful means.							
CAPITAL BUDGET	-A plan for all capital expenditures for the current fiscal year. If no Capital Budget is included, check the reason why:							
	Total capital expenditures this year do not exceed \$25,000, including appropriations for Capital Improvement Fund, Capital Line Items and Down Payments on Improvements.							
	No bond ordinances are planned this year.							
CAPITAL IMPROVEMENT PROGRAM	 A multi-year list of planned capital projects, including the current year. Check appropriate box for number of years covered, including current year: 							
	X 6 years. (Over 10,000 and all county governments)							
	years. (Exceeding minimum time period)							

NARRATIVE FOR CAPITAL IMPROVEMENT PROGRAM

THE 2019 CAPITAL BUDGET WHICH IS PRESENTED HEREIN IS A SYSTEMATIC LONG-RANGE APPROACH BY HUDSON COUNTY TO CAPITAL BUDGETIN, G WHICH IS A MAJOR FACTOR IN CONTROLLING FUTURE COSTS. WITH LONG-RANGE CAPITAL BUDGET PLANNING, THE COUNTY SEEKS TO CUT DOWN EXPENSES IN MAINTENANCE AND REPAIRS DUE TO THE DETERIORATION OF PHYSICAL FACILITIES. THE 2019 CAPITAL BUDGET, AS SUBMITTED BY THE COUNTY'S DEPARTMENT OF PARKS AND COMMUNITY SERVICES AND DEPARTMENT OF ROADS AND PUBLIC PROPERTY, IS SUBJECT TO REVIEW BY THE MEMBERS OF THE BOARD OF CHOSEN FREEHOLDERS AND THE COUNTY EXECUTIVE PRIOR TO AUTHORIZATION TO RAISE OR EXPEND FUNDS. REQUESTS FROM ALL COUNTY DEPARTMENTS WERE SUBMITTED AND WERE DETAILED ON A PRIORITY SYSTEM OVER A SIX (6)-YEAR PERIOD. THOSE WITH THE HIGHEST PRIORITY WERE THE ONES THAT ENSURED THE CONTINUED DELIVERY OF COUNTY SERVICES TO ITS TAXPAYERS OR WERE REQUIRED FOR HEALTH & SAFETY REASONS.

THE PROPOSED 2019 CAPITAL BUDGET REFLECTS A TOTAL ESTIMATED COST OF \$939,897,625 OVER THE NEXT SIX (6)-YEAR PERIOD. THE FUNDING FOR THE PROPOSED PROJECTS WILL COME FROM A COMBINATION OF STATE AND FEDERAL GRANTS, ISSUANCE OF GENERAL OBLIGATIONS AND OTHER SPECIFIC FINANCINGS BY THE COUNTY OF HUDSON AND INCLUDES MAJOR PROJECTS SUCH AS THE CONSTRUCTION OF A NEW CRIMINAL COURTHOUSE, IMPROVEMENTS TO PARKS ACROSS THE COUNTY AND MAJOR IMPROVEMENTS TO THE MEADOWVIEW CAMPUS.

THE LIST OF CAPITAL PROJECTS INCLUDES GREEN ACRES AND OPEN SPACE PROGRAMS, THE RECONSTRUCTION OF COUNTY ROADS AND BRIDGES, ACQUISITION OF AND IMPROVEMENTS TO EDUCATIONAL FACILITIES FOR THE COUNTY COLLEGE AND SCHOOLS OF TECHNOLOGY, AND OTHER IMPORTANT PROJECTS AS CONTAINED HEREIN.

THESE PROJECTS AND OTHERS, AS OUTLINED IN THE COUNTY OF HUDSON 2018 CAPITAL BUDGET, HAVE BEEN INCORPORATED IN THE COUNTY'S CAPITAL PROGRAM AS PART OF A CONTINUOUS REPLACEMENT PROGRAM TO ENSURE THE CONTINUED DELIVERY OF SERVICES AND THE COMPLIANCE OF HEALTH AND SAFETY REGULATIONS.

Capital Budget (Current Year Action)

2019

1	2	3	4	PLAN	NED FUNDING SE	RVICES FOR	CURRENT YEAR	- 2019	6
		_		5a	5b	5c	5d	5e	
PROJECT TITLE	PROJECT NUMBER	ESTIMATED TOTAL COST	AMOUNTS RESERVED IN PRIOR YEARS	2019 Budget Approriations	Capital Improvement Fund	Capital Surplus	Grants in Aid and other Funds		TO BE FUNDED IN FUTURE YEARS
Park Improvements & Acq	19-1	\$ 45,304,500	\$ 459,000		\$ 377,538		\$ 1,500,000	\$ 8,122,463	\$ 34,845,500
Building Improvements & Equipment	19-2	56,138,847	5,746,072		689,319			13,097,061	36,606,395
Hospitals and Institutions	19-3	21,317,898			177,649			3,340,156	17,800,093
Road & Bridges	19-4	79,136,380		\$ 500,000	273,000		11,911,000	5,452,380	61,000,000
Acquisition, Improvement & Equipment -									
Voc Schools & Community College	19-5	99,500,000						14,700,000	84,800,000
New Court House/ Administration Bldg	19-6	593,500,000	20,007,696		500,000			3,000,000	569,992,304
New Garage	19-7	30,000,000	3,093,000						26,907,000
Acquisition & Improvement Real Property	19-8	15,000,000			750,000				14,250,000
							 		
TOTAL - ALL PROJECTS		\$ 939,897,625	\$ 29,305,768	\$ 500,000	\$ 2,767,506		\$ 13,411,000	\$ 47,712,060	\$ 846,201,292

6-YEAR CAPITAL PROGRAM - 2019 - 2024 Anticipated Project Schedule and Funding Requirements

1	2	3	4	FUNDING AMOUNTS PER BUDGET YEAR						
				5a	5b	5c	5d	5e	5f	
			ESTIMATED							
	PROJECT	ESTIMATED	COMPLETION	2019	2020	2021	2022	2023	2024	
PROJECT TITLE	NUMBER	TOTAL COST	TIME							
Park Improvements & Acq	19-1	\$ 45,304,500	6	\$ 10,000,000	\$ 7,060,900	\$ 7,060,900	\$ 7,060,900	\$ 7,060,900	\$ 7,060,900	
Building Improvements & Equipment	19-2	56,138,847	6	13,786,380	16,000,000	6,365,943	6,493,262	6,493,262	7,000,000	
Hospitals and Institutions	19-3	21,317,898	6	3,517,805	3,517,805	3,517,805	3,588,161	3,588,161	3,588,161	
Road & Bridges	19-4	79,136,380	6	18,136,380	12,000,000	12,000,000	12,000,000	12,500,000	12,500,000	
Acquisition, Improvement & Equipment -										
Voc Schools & Community College	19-5	99,500,000		14,700,000	12,500,000	12,500,000	12,500,000	25,000,000		
New Court House/ Administration Bldg	19-6	593,500,000		3,500,000	280,000,000	255,000,000	25,000,000	15,000,000	15,000,000	
New Garage	19-7	30,000,000	3			15,000,000	8,000,000	7,000,000		
Acquisition & Improvement Real Property	19-8	15,000,000	3	750,000	5,000,000	5,000,000	4,250,000			
								l		
									<u> </u>	
TOTAL - ALL PROJECTS		\$ 939,897,625		\$ 64,390,565	\$ 336,078,705	\$ 316,444,648	\$ 78,892,323	\$ 76,642,323	\$ 67,449,061	

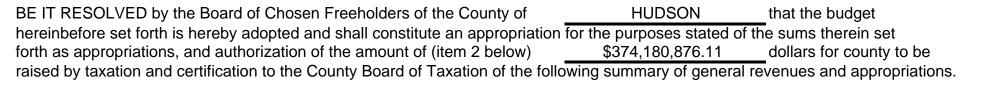
6-YEAR CAPITAL PROGRAM - 2019 - 2024 Summary of Anticipated Funding Sources and Amounts

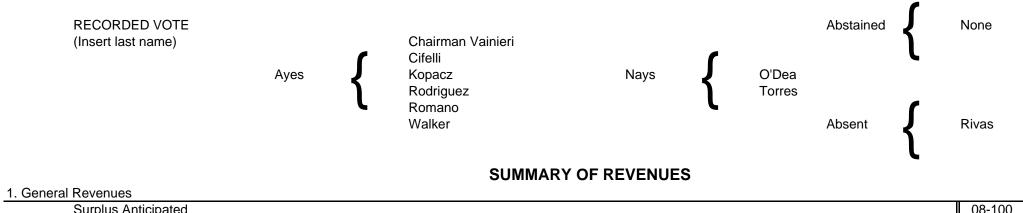
1	2	BUDGET APP	ROPRIATION	4	5	6	BONDS AND NOTES			
PROJECT TITLE	ESTIMATED TOTAL COST	3a Current 2019	3b Future Years	Capital Improvement Fund	Capital Surplus	Grants-in-Aid and Other Funds	7a General	7b Self Liquidating	7c Assessments	7d School
Park Improvements & Acq	\$ 45,304,500			\$ 2,265,225		\$ 9,000,000	\$ 34,039,275			
Building Improvements & Equipment	56,138,847			2,806,942.00			53,331,904.65			
Hospitals and Institutions	21,317,898			1,065,894.91			20,252,003.20			
Road & Bridges	79,136,380	\$ 500,000	\$ 2,500,000	3,806,819.00		43,439,886.00	28,889,675.00			
Acquisition, Improvement & Equipment -										
Voc Schools & Community College	99,500,000					13,230,000.00	86,270,000.00			
New Court House/ Administration Bldg	593,500,000			29,675,000.00			563,825,000.00			
New Garage	30,000,000			1,500,000.00			28,500,000.00			
Acquisition & Improvement Real Property	15,000,000			750,000.00			14,250,000.00			
TOTAL - ALL PROJECTS	\$ 939,897,625	\$ 500,000	\$ 2,500,000	\$ 41,869,881		\$ 65,669,886	\$ 829,357,858			

SECTION 2 - UPON ADOPTION FOR YEAR 2019

(Only to be Included in the Budget as Finally Adopted)

RESOLUTION





Surplus Anticipated	08-100	\$ 47,000,000.00
Miscellaneous Revenues Anticipated	13-099	187,442,523.61
Receipts from Delinquent Taxes	15-499	
2. AMOUNT TO BE RAISED BY TAXATION FOR COUNTY PURPOSES (Item 6, Sheet 9)	07-190	374,180,876.11
Total General Revenues	13-299	\$ 608,623,399.72

SUMMARY OF APPROPRIATIONS

3. GENERAL APPROPRIATIONS		
(a & b) Operations Including Contingent	34-201	\$ 456,628,174.19
(c) Capital Improvements	44-999	38,851,901.27
(d) Total Debt Service	45-999	64,631,234.26
(e) Deferred Charges and Statutory Expenditures - County	34-209	48,511,990.00
(f) Judgements	37-480	100.00
(g) Cash Deficit	46-885	-
Total General Appropriations	34-499	\$ 608,623,399.72

It is hereby certified that the within budget is a true copy of the budget finally adopted by resolutions of the Board of Chosen Freeholders on the 11th

day of ______, 2019. It is further certified that each item of revenue and appropriation is set forth in the same amount and by the same title as

appeared in the 2019 approved budget and all amendments thereto, if any, which have been previously been approved by the Director of Local Government Services.

Cleft of t	the Board of Choser	Freeholders	
old in the	Dourd of Chose		
Certified by me	1		
Thisday of	June	, 2019	
	V		

County of Hudson

COUNTY/ MUNICIPAL OPEN SPACE, RECREATION, FARMLAND AND HISTORIC PRESERVATION TRUST FUND

DEDICATED REVENUES FROM		ANTICI	ANTICIPATED REAL				APPROPRIATED		EXPENDED 2018	
TRUST FUND	FCOA	2019	2018	CASH IN 2018	APPROPRIATIONS	FCOA	for 2019	for 2018	Paid or Charged	Reserved
Amount to Be Raised By					Development of Lands for					
Taxation	54-190	\$ 8,991,473.15	\$ 8,224,715.69	\$ 8,224,715.69	Recreation and Conservation:		XXXXXXXX	XXXXXXXX	XXXXXXXX	XXXXXXXX
					Salaries & Wages	54-385-1				
Interest Income	54-113	120,000.00	80,000.00	141,891.60	Other Expenses	54-385-2				
					Maintenance of Lands for					
					Recreation and Conservation:		XXXXXXXX	XXXXXXXX	XXXXXXXX	XXXXXXXX
Reserve Funds		11,540,261.00	9,991,723.54	9,991,723.54	Salaries & Wages	54-375-1				
Fund Balance					Other Expenses	54-375-2		\$ 6,730,488.45	\$ 2,250,179.11	
Public & Private Revenues										
					Historic Preservation:		XXXXXXXX	XXXXXXXX	XXXXXXXX	XXXXXXXX
					Salaries & Wages	54-176-1				
Total Trust Fund Revenues	54-299	\$ 20,651,734.15	\$ 18,296,439.23	\$18,358,330.83	Other Expenses	54-176-2		100,000.00	100,000.00	
		•			Acquisition of Lands for Recreation					
					and Conservation:	54-915-2	XXXXXXXX	XXXXXXXX	XXXXXXXX	XXXXXXXX
	Sun	nmary of Program				54-916-2				
Year Referendum Passed/Imple	emented:		2003							
			(Date)	Down Payments on Improvements	54-902-2				
					Debt Service:		XXXXXXXX	XXXXXXXX	XXXXXXXX	XXXXXXXX
Rate Assessed:			.01 PER \$100.00		Payment of Bond Principal	54-920-2	\$ 205,000.00	185,000.00	185,000.00	XXXXXXXX
					Payment of Bond Anticipation Notes					
Total Tax Collected to date:),637,905.40	& Capital Notes	54-925-2				
Total Expended to date: (Accru	al)		\$ 54	,457,419.13	Interest on Bonds:	54-930-2	216,358.76	221,908.76	221,908.76	XXXXXXXX
Total Acreage Preserved to dat	e:		1,428.0	00	Interest on Notes:	54-935-2				XXXXXXXX
			(Acres							
Recreation land preserved to da	ate:		1,428.0	00						
			(Acres	3)	Reserve for Future Use	54-950-2	20,230,375.39	9,991,723.54	9,991,723.54	
Farmland preserved to date:			None)	Total Trust Fund Appropriations	54-299	\$ 20,651,734.15	\$ 17,229,120.75	\$ 12,748,811.41	
1			(Acres	6)						

Annual List of Change Orders Approved Pursuant to N.J.A.C. 5:30-11

Year Ending: December 31, 2018

The following is a complete list of all change orders which caused the originally awarded contract price to be exceeded by more than 20 percent. For regulatory details please consult N.J.A.C. 5:30-11.1 et. seq. Please identify each change order by name of the project.

For each change order listed above, submit with introduced budget a copy of the Board of Chosen Freeholders resolution authorizing the change order and an Affidavit of Publication for the newspaper notice required by N.J.A.C. 5:30-11.9(d). (Affidavit must include a copy of the newspaper notice.) If you have not had a change order exceeding the 20 percent threshold for the year indicated above, please check here (X) and certify below.

-

Clerk of the Board of Chosen Freeholders